



Environmental, Social, and Governance (ESG) Report

Published September 2022

Table of Contents

About Wells Fargo A letter from the CEO Wells Fargo's key ESG themes & focus areas	3 4 5	
Environmental Environmental sustainability Operational sustainability Growing the renewable energy supply Supplier engagement	8 9 14 15	<u>Environmental</u>
Social impact Supporting customers and communities Climate-aligned philanthropy Diversity, equity, and inclusion Employees	17 25 28 34	<u>Social</u>
Governance Corporate governance and ethics Board of Directors Executive compensation Code of Ethics and Business Conduct Risk management Policy advocacy Information and cybersecurity Privacy protection Understanding environmental and social impacts	42 43 44 45 46 47 48 49 50	Governance
Appendix Alignment with the United Nations Sustainable		

Alignment with the United Nations Sustainable	
Development Goals	52
Sustainability Accounting Standard Board (SASB) Index	53
Global Reporting Initiative (GRI) Index	58
Task Force on Climate-related Financial Disclosures (TCFD) Index	65
Disclosules (TCTD) Index	05
Forward-looking statements	67
References and resources	69

Environmental

About Wells Fargo

Wells Fargo & Company (NYSE: WFC) is a leading financial services company that has approximately \$1.9 trillion in assets, proudly serves one in three U.S. households and more than 10% of small businesses in the U.S., and is a leading middle market banking provider in the U.S. We provide a diversified set of banking, investment, and mortgage products and services, as well as consumer and commercial finance, through our four reportable operating segments: Consumer Banking and Lending, Commercial Banking, Corporate and Investment Banking, and Wealth & Investment Management. Wells Fargo ranked No. 41 on Fortune's 2022 rankings of America's largest corporations. In the communities we serve, the company focuses its social impact on building a sustainable, inclusive future for all by supporting housing affordability, small business growth, financial health, and a lowcarbon economy.

Cautionary notes

This document contains forward-looking statements about our future activities, plans, objectives, expectations, and other future conditions. Please see the <u>Disclaimer and Forward-Looking Statements</u> section for more information about factors that could cause actual results to differ materially from our forward-looking statements.

Data herein is as of Dec. 31, 2021, unless otherwise indicated.

Wells Fargo has provided external links within this document for your convenience, but Wells Fargo does not endorse and is not responsible for the content, links, privacy policy, or security policy of these websites.

\$1.9 Trillion in assets

Serving **1 in 3** U.S. households

and more than **10%** of small businesses in the U.S.

A letter from the CEO



At Wells Fargo, we believe that to be successful as a company, we must consider a broad set of stakeholders in our decisions and actions, beyond shareholders. This is not in lieu of shareholders in fact, we believe a broader focus will enhance our returns to shareholders over time. Consumers and businesses want to do business with a company that actively supports employees, customers, and communities — especially those most in need.

In the pages that follow, you'll find an overview of the environmental, social, and governance (ESG) work underway at Wells Fargo. This includes the work we are doing to build a sustainable, inclusive future in the communities we serve. These efforts span housing affordability, small business growth, financial inclusion, addressing climate change, and other initiatives.

We consider this work a sustained, long-term commitment. We know that there is much work to do, and Wells Fargo is well-positioned to make a difference.

Chen be Sal

— Charles W. Scharf CEO, Wells Fargo & Company

Wells Fargo's key ESG themes & focus areas

As a leading financial services company, Wells Fargo believes that it has a role to play in addressing social, economic, and environmental sustainability, and the company is committed to sound and effective corporate governance practices. The company continues to take an active role in addressing pressing societal challenges to drive positive impact.

Wells Fargo regularly assesses ESG and sustainability themes and focus areas that it believes are most relevant to the company and its stakeholders. The company monitors ESG trends, and has periodically engaged with stakeholders to identify top-of-mind ESG themes, which inform its strategies, goals, and reporting priorities. With those topics in mind, Wells Fargo continues to work to make meaningful progress with respect to these pressing ESG challenges.



Wells Fargo focuses its work on three sustainability-related areas of critical importance.

S

Environmental sustainability

Wells Fargo believes that climate change is one of the most urgent environmental and social issues of our time. That is why in March 2021, Wells Fargo announced its effort to support the transition to a low-carbon economy by setting a goal of net-zero greenhouse gas emissions by 2050. In 2021, the bank also joined the Net-Zero Banking Alliance, an industry leadership group focused on implementing climate targets. In furtherance of this net-zero goal, in May 2022, the company published the Wells Fargo CO2eMissionSM, a climate alignment and target-setting methodology for its financing portfolios, and set its first interim financed emissions targets for two high-emitting sectors (Oil & Gas and Power). In 2021, the company also launched an Institute for Sustainable Finance to deploy \$500 billion of financing to sustainable businesses and projects by 2030, as well as to support science-based research on low-carbon solutions, and advocate for policies that enable client transitions.



Social impact

Wells Fargo seeks to support a more sustainable and equitable economy by opening pathways to economic advancement, championing quality affordable homes, empowering small business growth, and enabling a low-carbon economy. Through these and other efforts, the company hopes to help build wealth, enhance economic mobility, and strengthen diverse and historically marginalized communities. In collaboration with community organizations, civic leaders, and nonprofits at the local, state, and national levels, Wells Fargo is working to address systemic barriers to financial inclusion and opportunity. Wells Fargo's resources and expertise can make a positive impact in communities, addressing these complex societal issues to help build a more sustainable, equitable future for all.



Diversity, equity, and inclusion

Wells Fargo is dedicated to diversity, equity, and inclusion. The company is focused on increasing diverse representation at all levels, creating a more inclusive workplace, and better serving and growing its diverse customer segments and diverse suppliers across all lines of business. This approach is embedded in the company's culture and business practices, products and services, and philanthropic giving. Additional details are discussed in the <u>2022 Diversity, Equity, and Inclusion</u> <u>Report (PDF)</u>.

As Wells Fargo continues its work on key ESG themes, the company recognizes that its employees, culture, and governance are all critical ingredients for making meaningful progress.

Environmental



Environmental

<u>Social</u>

Governance

Environmental sustainability

Wells Fargo's focus on environmental sustainability is about working toward an equitable and sustainable future and to support the transition to a low-carbon economy. In March 2021, Wells Fargo <u>announced</u> its efforts to support the transition to a low-carbon economy by setting a goal of net-zero greenhouse gas emissions — including its financed emissions by 2050.

In addition to Wells Fargo's net-zero greenhouse gas emissions by 2050 goal, the company committed to deploying its resources and working closely with customers. To drive its execution efforts, Wells Fargo established an enterprisewide climate initiative to promote leadership connectivity and accountability. In addition, Wells Fargo's Independent Risk Management (IRM) function provides holistic oversight of the integration of climate considerations into the Risk Management Framework.



Operational sustainability

Wells Fargo is working to embed environmental sustainability throughout our operations to drive efficiencies and responsible resource use, including reducing energy, water, and resource consumption as well as greenhouse gas emissions.

Wells Fargo continues to work to reduce the emissions, water and energy consumption, and waste associated with its operations.

Common factors used to measure relative environmental performance	Unit	2019	2020	2021
Employees ¹	# of employees	271,924	268,531	249,435
Revenue	USD (in billions)	86.8	74.3	78.5
Square footage ²	# sq ft	86,179,338	82,617,819	78,200,000

Notes

1. Employee numbers for this section reflect employee headcount at Wells Fargo as reported in the company's annual report for each calendar year.

2. Includes square footage (sq ft) from Wells Fargo-owned and leased facilities worldwide, as well as its network of more than 12,000 ATMs in the U.S. Excludes square footage from land and parking lots.

Unit ³	2019	2020	2021
MWh	24,713	16,979	20,330
MWh	383,277	353,183	310,483
MWh	1,816,629	1,654,354	1,550,417
MWh	0	0	0
MWh	13,518	13,211	12,911
MWh	2,238,137	2,037,727	1,894,141
%	0	9	15
kWh/sq ft	21.0	20.0	19.8
kWh/employee	6,992	6,161	6,256
	MWh MWh MWh MWh MWh MWh KWh/sq ft	MWh 24,713 MWh 383,277 MWh 1,816,629 MWh 0 MWh 2,238,137 % 0 kWh/sq ft 21.0	MWh 24,713 16,979 MWh 383,277 353,183 MWh 1,816,629 1,654,354 MWh 0 0 MWh 2,238,137 2,037,727 % 0 9 kWh/sq ft 21.0 20.0

Notes

1. Includes purchased and self-supplied electricity. Refer to table within Growing the renewable energy supply section for additional details.

2. District heating includes purchased steam.

3. To facilitate the calculation of total energy usage, all components are converted into MWh.

LEED [®] buildings ¹	Unit	2019	2020	2021
Total sq ft of LEED-certified projects	sq ft	43,111,577	44,521,605	44,941,226
Total number of LEED-certified	# of projects	834	907	912

Notes

1. Includes certifications and recertifications under all Leadership in Energy and Environmental Design (LEED) rating systems (for example, new construction, existing buildings, and interior design) for relevant leased and owned spaces.

Paper consumption	Unit	2019	2020	2021
Copy paper made from >30% post-consumer waste	%	81	77	76
Waste	Unit	2019	2020	2021
Recycling: plastic, metal, and cardboard	short tons	5,536	4,104	3,992
Other recycling: compost, cable, media, and e-waste ¹	short tons	2,220	698	850
Paper recycled	short tons	44,474	31,567	25,422
Total recycling	short tons	52,230	36,369	30,265
Total waste to landfill	short tons	28,582	24,647	19,874
Total waste stream	short tons	80,813	61,016	50,139
Reduction in total waste stream (from 2019 baseline)	%	0	24	38
Devices reused or recycled ^{1,2}	# of devices	30,617	13,117	23,130
Devices reused or recycled ^{1,2}	# of pounds	15,316	8,503	16,026
E-waste disposed of using certified responsible vendors ^{1,2}	%	100	100	100

Notes

1. Wells Fargo is a member of the e-Stewards Standards, which sets standards for disposal of hazardous electronic waste that includes electronic equipment, parts, and materials (for example, computers, monitors and peripherals, fax machines, printers, copiers, and cell phones destined for recycling or disposal, but not for direct reuse), which contain, consist of, or are derived from materials that pose potential threats to public health or the environment or meet any of the following criteria:

a. Are listed, referenced, considered, or referred to as a hazardous waste in laws or treaties, or by the U.S. Environmental Protection Agency or other relevant U.S., state, local, or foreign governmental agencies; or

b. Exhibit one or more of the characteristics of hazardous waste (ignitability, cohesiveness, reactivity, and/or toxicity); or is generated by the treatment of hazardous waste; or is contained in a hazardous waste.

2. Data is specific to mobile devices (iPhone, iPad only).

Water	Unit	2019	2020	2021	
Total water consumption (municipal water use)	Cubic meters	7,729,753	6,678,849	5,454,839	
Reduction in water consumption (from 2019 baseline)	%	0	14	30	

Wells Fargo calculates its operational Scope 1 and Scope 2 emissions in accordance with the Greenhouse Gas Protocol. Scope 1 emissions are direct greenhouse gas (GHG) emissions that occur from sources that are controlled or owned by an organization. Scope 2 emissions are indirect GHG emissions associated with the purchase of electricity, steam, heat, or cooling, and are a result of the organization's energy use.

Scope 1 and Scope 2	Unit ¹	2019	2020	2021*
(location & market based) Emissions ³	Unit	2019	2020	2021
Stationary combustion ⁴	MTCO2e	72,238	67,430	59,342
Mobile combustion	MTCO2e	3,080	579	683
Refrigerants and fire suppressants	MTCO2e	11,285	10,078	13,293
Total Scope 1 ⁴	MTCO2e	86,602	78,087	73,319
Purchased electricity	MTCO2e	768,266	691,019	569,079
District heating	MTCO2e	3,061	2,992	554
Total Scope 2 (location)	MTCO2e	771,327	694,011	569,633
Purchased electricity	MTCO2e	1,927	623	1,238
District heating	MTCO2e	3,061	2,991	554
Total Scope 2 (market)	MTCO2e	4,988	3,614	1,792
Total Scope 1 and 2 (location) ⁴	MTCO2e	857,929	772,098	642,952
Total Scope 1 and 2 (market) ⁴	MTCO2e	91,591	81,701	75,111
Carbon offsets purchased ²	MTCO2e	98,981	92,019	81,809
Net Scope 1 and Scope 2 (market)	MTCO2e	0²	0 ²	0²
Reduction in total Scope 1 and 2 (location) GHG emissions (from 2019 baseline)	%	0	10	25

Notes

*Wells Fargo's environmental data included in the Statements of Greenhouse Gas (GHG) Emissions has been reviewed by an independent third-party accountant for the year ended December 31, 2021.

1. MTCO2e stands for metric tons carbon dioxide equivalent.

2. Wells Fargo has purchased carbon offsets to achieve carbon neutrality for Scope 1 and Scope 2 emissions since 2019.

3. A location-based method reflects the average emissions intensity of grids on which energy consumption occurs (using gridaverage emission factor data). A market-based method reflects emissions from electricity that Wells Fargo has purposefully chosen. It derives emission factors from contractual instruments, which include any type of contract between two parties for the sale and purchase of energy bundled with attributes about the energy generation, or for unbundled attribute claims.

4. Total Scope 1 emissions in 2019 and 2020 have been restated to reflect a correction to the emissions calculation for stationary combustion.

References Environmental Data Assurance (PDF) CDP Report (PDF)

Scope 3 Emissions	Unit ¹	2019	2020	2021*
Category 1: Purchased goods and services ²	MTCO2e	2,304,829	1,639,281	1,429,619
Category 2: Capital goods ²	MTCO2e	455,599	358,268	348,249
Category 3: Fuel and energy-related activities (not included in Scope 1 or 2)	MTCO2e	148,420	123,970	121,357
Category 4: Upstream transportation and distribution ³		Not relevant	Not relevant	Not relevant
Category 5: Waste generated in operations	MTCO2e	9,921	7,622	13,058
Category 6: Employee business travel (air travel only)⁴	MTCO2e	71,019	14,111	4,795
Category 7: Employee commuting	MTCO2e	613,405	313,757	218,795
Category 8: Upstream leased assets ³		Not relevant	Not relevant	Not relevant
Category 9: Downstream transportation and distribution ³		Not relevant	Not relevant	Not relevant
Category 10: Processing of sold products ³		Not relevant	Not relevant	Not relevant
Category 11: Use of sold products ³		Not relevant	Not relevant	Not relevant
Category 12: End of life treatment of sold products ³		Not relevant	Not relevant	Not relevant
Category 13: Downstream leased assets ³		Not relevant	Not relevant	Not relevant
Category 14: Franchises ³		Not relevant	Not relevant	Not relevant
Category 15: Investments ^{3,5}		Relevant, not calculated	Relevant, not calculated	Relevant, not calculated

Notes

*Wells Fargo's environmental data included in the Statements of Greenhouse Gas (GHG) Emissions has been reviewed by an independent third-party accountant for the year ended December 31, 2021.

1. MTCO2e stands for metric tons carbon dioxide equivalent.

2. In 2020, Scope 3, Category 1 and Category 2 emissions reporting transitioned to USEEIO 1.0 emissions factors from previously utilized UK DEFRA emissions factors. This methodology change resulted in a large decrease in emissions. In 2021, USEEIO 1.1 emission factors were applied resulting in additional accounting refinements.

3. Categories listed above as "not relevant" or "relevant, not calculated" include activities that were not yet calculated, not applicable to Wells Fargo's business activities or they have already been included in Scope 1 and 2 emissions.

4. Category 6: Employee business air travel emissions in 2019 and 2020 have been restated to reflect a correction to the emissions calculation.

5. Wells Fargo is in the process of calculating this data, but has not made significant enough progress to report figures. Refer to Wells Fargo CO2eMissionSM for additional information.

References

Environmental Data Assurance (PDF) CDP Report (PDF)

Scope 1 & 2 GHG emissions intensity	Unit	2019	2020	2021
Total Scope 1 and Scope 2 (location) emissions per revenue ¹	MTCO2e/revenue (in millions USD)	10.1	10.7	8.2
Total Scope 1 and Scope 2 (location) emissions per sq ft 1	MTCO2e/1,000 sq ft	10.0	9.3	8.2
Total Scope 1 and Scope 2 (location) emissions per employee ¹	MTCO2e/employee	3.3	2.9	2.6

Notes

1. A location-based method reflects the average emissions intensity of grids on which energy consumption occurs (using gridaverage emission factor data).



Growing the renewable energy supply

Consistent with the company's climate and sustainability goals, Wells Fargo is committed to supporting the development of new sources of renewable energy. Through the end of 2021, Wells Fargo contracted for 210 megawatts (MW) of new renewable energy generation across 13 states and three countries, supporting new job creation and creating resilient communities.

Renewable energy consumed	Unit	2019	2020	2021
Self-supply ¹	MWh	586	534	551
Physical power purchase agreements (PPA) ²	MWh	10,694	7,503	62,858
Total long-term commitments supporting new renewable energy assets ³	MWh	11,280	8,037	63,409
Unbundled Renewable Energy Certificates (RECs) ⁴	MWh	1,814,780	1,658,740	1,610,463
Total renewable energy purchased	MWh	1,826,060	1,666,777	1,673,872
Percent of consumed electricity as renewable	%	101	101	108
Total capacity from long-term agreements supporting new sources of renewable energy⁵	MW	40	186	210

Notes

1. Self-supply is when a consumer generates and supplies their own electricity. Wells Fargo's self-supply refers to its on-site solar program.

2. Physical power purchase agreements are contracts for the purchase of power and associated Renewable Energy Certificates from a specific renewable energy generator (the seller) to a purchaser of renewable electricity (the buyer).

3. Wells Fargo met 100% of its electricity consumption with renewable energy, primarily from unbundled Renewable Energy Certificates beginning in 2017. Its goal is to transition to long-term agreements (defined as contracts with a duration of five years or longer) that directly support new sources of renewable energy. New sources of renewable energy are defined as assets where commercial operation was achieved no earlier than 12 months prior to contract execution.

4. Unbundled Renewable Energy Certificates are sold, delivered, or purchased separately from the electricity generated by the renewable resource.

5. This data includes cumulative new renewable energy generation capacity contracted by Wells Fargo. Some assets have not yet achieved commercial operation and are under construction.

Supplier engagement

Wells Fargo's <u>Supplier Code of Conduct (PDF)</u> outlines the company's expectation that suppliers not only comply with applicable laws, regulations, and contract terms, but also conduct themselves with the highest standards of ethical business practices, environmental stewardship, and community investment.

I	Integrating ESG into supplier selection and engagement ¹	Unit	2019	2020	2021
	Suppliers invited to participate in CDP survey	# of suppliers	209	198	188
	Supplier CDP survey participation	% participation	64	72	74
	Responding suppliers who have self-reported science- based targets for Scope 1 and Scope 2 emissions	% of suppliers	33	35	47

Notes

1. Wells Fargo encourages its suppliers to demonstrate their commitment to environmental sustainability by participating in the CDP survey. The suppliers were selected to participate using a methodology that considered each supplier's spend, operational criticality to Wells Fargo, and whether the supplier is in a carbon-intensive industry. As a result, the majority of participating suppliers represent high spend and/or high criticality with many in high-carbon industries.



Social impact



Supporting customers and communities

Wells Fargo focuses its social impact on building a sustainable, inclusive future for all by supporting financial health, housing affordability, and small business growth through employee volunteerism, strategic philanthropy, and products and services.

Philanthropy	Unit	2019	2020	2021
Total philanthropic giving (excluding Open for Business Fund)	USD (in millions)	455	390	280
Open for Business Fund	USD (in millions)	N/A	85	335

References Community impact map

Wells Fargo donated nearly **\$615 million** in charitable contributions in 2021.

Financial health

An inclusive economy is one where everyone has a pathway to economic opportunity, including the financial knowledge, skills, and resources necessary to support themselves and their families. That's why Wells Fargo is committed to providing a variety of <u>resources</u> and products designed to enable individuals to learn how to manage money responsibly, build and improve credit, plan and save for the future, and reach their financial goals. Examples of Wells Fargo's commitment to support financial health include:

- <u>Hands on Banking®t</u> is Wells Fargo's free, noncommercial financial education program intended to teach money management skills for all life stages, where users can learn at their own pace. The program provides tools to help teachers, nonprofit financial counselors, and Wells Fargo employee volunteers deliver financial education in schools and communities.
- The Smarter Credit[™] Center includes resources to help customers understand, build, and improve credit, as well as manage debt and plan for large purchases.
- Through <u>CollegeSTEPS®</u>, a website Wells Fargo created to help college students manage their money, students can access guidance and resources on topics such as paying for college, finding scholarships, understanding credit, managing money, and preparing for the next steps after college.

[†]Wells Fargo does not control this website. The link is provided for your convenience, but Wells Fargo does not endorse and is not responsible for the content, links, privacy policy, or security policy of this website.

Social

Governance



- <u>Wells Fargo Assist</u>SM offers a variety of options and support to customers facing financial hardship related to credit cards, home loans, loans, and other accounts.
- In 2021, Wells Fargo announced the <u>Banking</u> <u>Inclusion Initiative</u>, a 10-year commitment to help unbanked individuals gain access to affordable, mainstream, digitally enabled transactional accounts — making financial education and advice accessible.
- For the LGBTQ community, financial planning whether simple or complex can come with a unique set of challenges. Wells Fargo's <u>LGBTQ Resource Center</u> provides valuable information, from everyday banking to starting a new business.
- Wells Fargo invested a total of \$50 million in 13 African American Minority Depository Institutions (MDIs). As part of the capital investment, the MDIs will have access to Wells Fargo expertise and assistance.
- As the exclusive sponsor of the Military Family Financial Readiness Council, led by the Military

Family Advisory Network, Wells Fargo is committed to empowering service members and veterans, as well as their families, to gain financial knowledge and skills that can help them manage all stages of life, from permanent change of station to deployment to retirement.

- A national alliance between Wells Fargo and Disability:IN provides continuing education opportunities for disability-owned business enterprises and service-disabled veteran disability-owned business enterprises.
- The <u>Wells Fargo Investment Institute (WFII)</u> provides education, guidance, and insights to inform investment decisions. The Wells Fargo Investment Institute's Social Impact Investing team specializes in managing sustainable and responsible investment portfolios for individuals and institutions. In 2021, a new client-specific ESG report was released, which utilizes vendor and proprietary data from the Global Manager Research team within Wealth and Investment Management, to provide ESG risk, product involvement, and carbon footprint data on client holdings.

- Wells Fargo is committed to older adult consumers. In collaboration with the Aging Client Services Center of Excellence (ACSCOE) within the Office of Consumer Practices, Wells Fargo is enhancing the financial protection of older and vulnerable adult customers by advising its lines of business on best practices for preventing, detecting, reporting, and responding to older and vulnerable adult financial exploitation. For example, the ACSCOE recently advised on a major Wells Fargo elder fraud education campaign, which included direct customer emails, messaging on account statements, ATM banner alerts, and narratives delivered through Wells Fargo Stories. Additional consumer education resources were provided and include: Protecting those you love (PDF), Protecting older adults from fraud, and How to recognize scams targeting older adults.
- Providing customers with free access to their FICO Score, as illustrated by the following table:

Customers accessing their FICO [®] Score	Unit	2019	2020	2021	
Enabled customers to better manage their credit by providing free access to their FICO® Score ¹	# of customers (in millions)	9.2	10.8	11.3	

Notes

 $1. \ {\rm Results} \ {\rm represent} \ {\rm distinct} \ {\rm customers} \ {\rm who} \ {\rm actively} \ {\rm viewed} \ {\rm their} \ {\rm FICO}^{\odot} \ {\rm Score} \ {\rm in} \ {\rm the} \ {\rm stated} \ {\rm calendar} \ {\rm year}.$

Wells Fargo provides products and services that give our customers choice and flexibility in meeting their financial health needs, and tools to help manage their accounts. Online, mobile, and text banking tools allow customers to monitor account activity, transfer funds, and help avoid unexpected overdrafts. Services include automatic zero-balance alerts that notify online banking customers by email if their account balances drop to zero or below. See below for data related to digital and mobile active customers.

Expanding financial inclusion	Unit	2019	2020	2021
Digital (online and mobile) active customers ¹	# in millions	30.3	32.0	33.0
Mobile active customers ²	# in millions	24.4	26.0	27.3

Notes

1. Digital active customers include all customers that have logged into a Wells Fargo Online platform in the last 90 days of a given year, including online, mobile, text banking, financial management software, tablet full site, and tablet app.

2. Mobile active customers are all customers that have logged into Wells Fargo Online using a mobile device in the last 90 days of a given year.

Financial health philanthropy

Wells Fargo is also focused on improving the financial stability of low- and moderate-income communities through philanthropic programs that increase financial inclusion and access, reduce debt, drive savings and wealth-building behavior, and transform systems so people can achieve better financial outcomes in their lives.

The Wells Fargo Foundation's Financial Capability Grant Program helps people from diverse populations who are underbanked by connecting them to income support services and financial training. In 2021, program participants saved nearly \$18 million and reduced debt by roughly \$38.4 million, more than 27,300 participants established or improved their credit score, and more than 7,800 participants acquired a financial asset. Grantees include Cities for Financial Empowerment Fund, International Rescue Committee, Local Initiatives Support Corporation (LISC), National Association of Latino Community Asset Builders, Operation HOPE, and others. Additionally, grants expanded access to free, virtual financial coaching and counseling, direct cash assistance, and other financial resources to help people save money, reduce debt, and navigate other complex financial challenges.

In 2017, Wells Fargo pledged to create at least 250,000 new Black and African American homeowners in 10 years through lending \$60 billion for home purchases. Through the end of 2021, the company helped over 81,756 Black and African American families and individuals become homeowners with \$21.4 billion in mortgage financing.

In 2016, Wells Fargo committed to increasing Hispanic and Latino homeownership over 10 years through \$125 billion in home purchase loans. Through the end of 2021, the company helped 207,248 Hispanic and Latino families and individuals become homeowners through \$54.8 billion in mortgage financing.

Housing affordability solutions

Wells Fargo recognizes that there is a shortage of affordable housing for low- and moderate-income communities, and high housing costs have amplified growing economic inequities. In 2021, the company launched the <u>Wells Fargo Dream.Plan.Home.SM</u> mortgage, which offers a down payment as low as 3% to eligible buyers and supports approval of those with nontraditional credit.

In 2021, the company financed \$29.6 billion and \$7.8 billion for new purchase loans to serve over 58,000 minority households and over 38,000 lowand moderate-income households respectively.

Environmental

Governance

Wells Fargo has a \$25 million total commitment to support Black and African American, Hispanic, and Latino homebuyers with financial education and counseling, with \$15 million committed to Black and African American homebuyers and \$10 million committed to Hispanic and Latino homebuyers. Through the end of 2021, more than \$11 million and \$9 million in funding have been provided in support of Black and African American homebuyers and Hispanic and Latino homebuyers respectively.



Housing affordability philanthropy

Wells Fargo's housing affordability philanthropic strategies are focused on keeping people in their homes, opening pathways to homeownership, increasing initiatives that drive supply of affordable homes, and advancing innovation and transformation. Wells Fargo's goal is to support solutions that allow people to have a quality and affordable place to call home. Since 2020, the company has helped keep more than 320,000 renters and homeowners in their homes through efforts focused on eviction and foreclosure prevention assistance, rental assistance, and financial counseling. Wells Fargo has also committed \$1 billion in philanthropy to supporting housing affordability solutions across the nation. Examples of Wells Fargo's housing affordability philanthropy initiatives include:

- Through the Wells Fargo Builds program, in collaboration with Habitat for Humanity and
 Rebuilding Together, Wells Fargo funded more than 482 home build projects across the U.S.
 in 2021. This funding of affordable and sustainable housing includes support for new home construction and repairs, helping older adults age in their homes, and neighborhood revitalization.
 - Through Wells Fargo's <u>NeighborhoodLIFT®</u> program, the company collaborates with NeighborWorks® America and local nonprofits to support sustainable homeownership by delivering down payment assistance to lowand moderate-income homebuyers. This program supports individuals, both customers and noncustomers, in a number of communities throughout the U.S. While the LIFT program is focused on serving low- and moderate-income families regardless of race or ethnicity, the majority of LIFT homeowners represent those who identify as Black and African American, Indigenous, and people of color.

Serving small business

Small businesses are essential to a vibrant economy and for creating employment opportunities. Wells Fargo proudly serves over three million small business customers by putting the needs of customers front and center, innovating experience through digital enhancements, and evolving its support model to deepen relationships. Wells Fargo's goal is to be the bank of choice for all small businesses, with a strong emphasis on supporting the needs faced by diverse and womenowned small business owners. Wells Fargo has established a number of initiatives, tools, and programs to support small businesses to help them go from surviving to thriving.

Wells Fargo has provided approximately 282,000 Paycheck Protection Program (PPP) loans through its 2020 and 2021 lending to support small businesses navigating the COVID-19 pandemic. Total lending was nearly \$14 billion helping keep 1,739,000 Americans employed. The average loan amount for customers was \$50,000, the lowest among all of the participating large financial institutions, and 42% of loans were for small businesses in low-to-moderate income neighborhoods, or those historically underserved, bringing funding to places where it could make the biggest impact.

Small business growth philanthropy

Wells Fargo continues to deepen its commitment to small business growth through supporting innovative nonprofit programs aimed at providing entrepreneurs with increased access to affordable sources of capital and training so businesses can grow, build assets, and create local jobs.

Wells Fargo established the Open for Business Fund in 2020 by voluntarily donating all gross processing fees from PPP loans made in 2020



to provide grants for Community Development Financial Institutions (CDFIs) and other nonprofit organizations that provide capital and technical support to diverse-owned small businesses. In 2021, Wells Fargo fulfilled its roughly \$420 million Open for Business Fund commitment to support an inclusive economic recovery for small businesses impacted by the COVID-19 pandemic. Through the Open for Business Fund, from 2020 through the end of 2021, grants were awarded to more than 235 CDFIs and nonprofits, which are estimated to serve more than 152,000 small businesses and preserve or create more than 255,000 jobs. Roughly 85% of small businesses served are projected to be those hardest hit by the pandemic, including Black and African American, Hispanic, Native American, and Asian American-owned small businesses.

Open for Business Fund	Unit	2020	2021
	# of awards funded	51	223
Open for Business Fund ¹²³	USD (in millions)	85	335
Open for Business Fund ^{1,2,3}	# of jobs	36,340	222,560
	# of small businesses	12,580	139,450
Awardees with women, veterans, and those who self-identify as LGBTQ leaders ⁴	% of awardees	53	48
Awardees with women leaders ⁴	% of awardees	39	44
Awardees with Black, African American, Hispanic, Latino, Native American, Alaskan Native, Asian, Native Hawaiian, Pacific Islander or multi-racial leaders ⁴	% of awardees	45	51

Notes

1. The number of awards funded includes only direct grants given to CDFIs/nonprofit organizations. An organization may have received more than one award and may be included in more than one of these totals.

2. The number of jobs preserved/created and the number of small businesses served are projected impact numbers.

3. In 2021, an updated process for tracking projected jobs created/preserved and projected small businesses served was implemented, relying on grantee data. This resulted in changes in figures for prior years.

4. The leader percentage is representative of the CEO or Executive Director of the CDFI/nonprofit organization on the date they applied for the Open for Business Fund.

The <u>Wells Fargo Diverse Community Capital (DCC)</u> program is a multi-year \$175 million program to empower diverse small business owners with access to capital and technical assistance by teaming up with CDFIs to support borrowers in all 50 states; Washington, D.C.; and Puerto Rico. The program's CDFI awardees leveraged Diverse Community Capital funds to provide \$2.9 billion in financing and 2.6 million hours of technical assistance, enabling entrepreneurs to sustain more than 369,000 jobs. In 2021, Wells Fargo reached full funding of the \$175 million program commitment.

Diverse Community Capital	Unit	2019	2020	2021
Diverse Community Capital (DCC) Program —	USD (in millions)	23.6	28.2	0
grant capital awards ^{1,2}	# of CDFIs	27	34	0
DCC Program — debt capital awards ¹	USD (in millions)	2.8	19.1	12.0
DCC Program — debt capital awards	# of CDFIs	4	7	3
Total DCC capital provided	USD (in millions)	26.4	47.3	12.0
Jobs created/retained by diverse small businesses ³	# of jobs	91,324	100,497	75,403
Technical assistance provided to diverse small businesses ³	# of hours	1,621,159	546,565	216,901
Amount financed to diverse small businesses by CDFIs receiving a DCC award ³	USD (in millions)	858.3	681.2	693.0
Loans to diverse small businesses by CDFIs receiving a DCC award ³	# of loans	108,444	91,316	113,292

Notes

1. All CDFIs that received debt capital also received DCC philanthropic grant awards.

2. The 2020 results represent previously committed DCC awards and resources that were redeployed to support some DCC awardees serving small businesses located in COVID-19 hotspots.

3. Results reflect impact from only the Capacity Building portion of the program.

Governance

Environmental

Wells Fargo additionally established an initiative called <u>Connect to MoresM</u> to support the development and growth of women-owned businesses by providing access to expertise and specialized resources.

In collaboration with Community Reinvestment Fund, USA, Wells Fargo launched the Small Business Resource Navigator, an online portal helping connect small business owners to potential financing options and technical assistance through Community Development Financial Institutions (CDFIs) across the country. Since the launch, the Small Business Resource Navigator has connected millions of dollars in credit requests from underrepresented small business owners to CDFIs.



Corporate and commercial customers

Wells Fargo strives to support its corporate and commercial customers as they seek financial solutions to execute their long-term resiliency, social impact, and sustainability objectives. In 2021, Wells Fargo deployed more than \$60 billion in sustainable financing with more than 80% of that in support of corporate customers' environmental and social activities. Wells Fargo is a leading sustainability-linked loan provider helping customers finance both environmental and social-related activities across a range of industry segments and products in lending and capital markets.

The Renewable Energy & Environmental Finance (REEF) team at Wells Fargo has invested more than \$13.2 billion in ~600 wind, solar, and fuel cell projects across the U.S., providing financing to ~12% of utility-scale wind and solar capacity additions between 2005 and 2021.

In 2021, Wells Fargo issued an Inclusive Communities and Climate Bond, its first sustainability bond, which funded projects and programs that support housing affordability, socioeconomic opportunity, and renewable energy. The transaction built on Wells Fargo's expertise in, and history of, underwriting green, social, and sustainability bonds, and advances the company's commitment to accelerate a more inclusive and sustainable economy.

Wells Fargo's Sustainability Bond Framework (PDF) is available on the company website. Sustainalytics, an external firm with expertise in ESG and sustainability, reviewed this Framework and issued a <u>Second Party Opinion</u> (PDF)[‡], which found it to be "credible and impactful," aligned with the Sustainability Bond Guidelines 2018, Green Bond Principles 2018, and Social Bond Principles 2020.

[†]Wells Fargo does not control this website. The link is provided for your convenience, but Wells Fargo does not endorse and is not responsible for the content, links, privacy policy, or security policy of this website.

Climate-aligned philanthropy: The Wells Fargo Innovation Incubator

Wells Fargo supports clean technology innovation and entrepreneurship through strategic philanthropy and community partnerships. <u>The Wells Fargo Innovation Incubator (IN²)</u> is a \$50 million collaboration with the United States Department of Energy's National Renewable Energy Laboratory (NREL) that aims to speed the path to market for technology startups focused on sustainability and resiliency in the built environment (i.e., man-made environment), as well as sustainable agriculture.

Wells Fargo Innovation Incubator (IN ²)	Unit	2019	2020	2021	
Grant dollars awarded	USD	1,295,000	3,119,457	1,971,000	
Organizations supported	# of	43	74	23	



Employee volunteerism and impact

Wells Fargo is proud of the passion and generosity of its employees, who multiply the company's community impact through the investment of their time, energy, and resources to their respective communities. To help encourage this commitment, Wells Fargo provides eligible employees with up to 16 hours of paid volunteer time every year to serve local communities where they live and work. Employees are encouraged to use their talents to get involved in causes they care about.

Wells Fargo provides eligible employees with up to 16 hours of paid volunteer time every year to serve local communities where they live and work.

2021 highlights include:

- The Global Fellows program provides Wells Fargo employees a unique opportunity to donate their time and professional skills in support of charities inside and outside of the U.S. In 2021, the program doubled the number of projects and employees participating compared to the previous year. Additionally, the program expanded its partners to include national grant funded organizations in the U.S. that are aligned with the Wells Fargo Foundation's strategic priorities.
- The Community Care Grants program recognizes Wells Fargo employees for their giving and service activities. Through personal giving or service activities, employees may qualify for up to \$2,000 in Community Care Grants per year for their favorite eligible charities through volunteering, giving, and leadership.
- Nearly 4,500 charities benefited from Wells Fargo employees sharing their time and leadership skills by serving as nonprofit board members, making a meaningful impact in the communities where they live and work.



Employee service and impact	Unit	2019	2020	2021
Employee volunteer hours ¹	# of hours (in millions)	1.9	0.6	0.6
Global employee participation	# of employees	102,463	26,951	19,182
in volunteer activities ^{1,2}	% of employees	37.8	10.1	7.0
Employee giving ³	USD (in millions)	53.0	15.8	15.3

Notes

1. Wells Fargo's COVID-19 safety protocols prohibited in-person, Wells Fargo-sponsored group volunteerism throughout 2020 and 2021. Employees volunteered virtually and in their individual capacity.

2. Employee participation percentage is based on the total number of active, global employees in Wells Fargo's workforce as shown in the Employees section.

3. In 2020, Wells Fargo transitioned from an annual giving campaign to year-round giving campaigns, allowing employees more flexibility when determining how and when they want to support nonprofits. This adjustment impacted programming and how employees log personal financial commitments in the company's Community Care Portal. The 2020 and 2021 results reflect employee giving that occurred in the Community Care Portal throughout the respective fiscal years.

Unit 2019 2020 2021 56 56 44 44

Global employees by gender ^{1,2}	Unit	2019	2020	2021
Female	%	55	54	53
Male	%	45	46	47

57

43

%

%

Notes

U.S. employees

by gender^{1,2}

Female

Male

1. Data is based on active employee headcount as of Dec. 31 for each calendar year.

2. Numbers may differ from other Wells Fargo reports that count employees based on full-time equivalent methodology.

Global			20	20	2021			
	employees by gender and internal HR levels ^{1,2}	Unit	Levels 2-4 down from CEO	Levels 5-6 down from CEO	Levels 2-4 down from CEO	Levels 5-6 down from CEO		
	Female	%	40	40	45	40		
	Male	%	60	60	55	60		

Notes

1. Results represent individuals in leader roles as defined by Wells Fargo's Human Resources team as of Dec. 31 for each calendar year.

2. Wells Fargo's internal Human Resources level data does not directly correlate to U.S. Equal Employment Opportunity Commission (EEOC) job category data.

Environmental

28 Environmental, Social, and Governance Report 2022

Diversity, equity,

Wells Fargo is dedicated to diversity, equity, and inclusion with a belief that companies should have their executive ranks reflect the customers they serve and the U.S. population more broadly.

The company also believes financial institutions

use products and services, enable the dream of

homeownership, and help in the formation and

growth of small businesses in all communities. In addition to focusing on diversity across the

company's workforce, Wells Fargo supports strategic opportunities that include diverse suppliers in competitive sourcing and procurement opportunities within our supply chain. In 2022, Wells Fargo released its inaugural **Diversity**, Equity, and Inclusion (DE&I) report (PDF), providing important updates on our efforts in this space.

In connection with its diversity initiatives, Wells Fargo voluntarily requests that its

their gender. The following tables present

self-identification data covering both U.S.

and global employees.

employees and Board members self-identify

should strive to provide affordable, easy-to-

and inclusion

U.S. employees who self-identify as	Unit	2019	2020	2021	
Having a disability ¹	# of employees	10,438	15,351	16,888	
	% of employees	4.3	6.5	7.9	
LGBTQ	# of employees	5,653	6,349	6,084	
Veterans	# of employees	8,745	8,959	8,072	

Notes

1. Section 503 of the Rehabilitation Act of 1973 regulations establish a representation goal of 7% for individuals with disabilities. Wells Fargo's objective is that 7% of U.S. employees fall within this diverse segment via ongoing Affirmative Action, Equal Employment Opportunity, and Diversity Programs.

The following tables reflect information contained in EEO-1 reports filed for Wells Fargo.

U.S. employees by gender and specific EEOC job category^{1,2,3,4}

		2020				2021	
Job category	Unit	Female	Male	Total	Female	Male	Total
Executive/senior-level officials and managers	# of employees	48	98	146	269	419	688
First/mid-level officials and managers	# of employees	17,102	15,421	32,523	14,283	12,820	27,103
Professionals	# of employees	35,724	46,313	82,037	34,321	44,179	78,500
Technicians	# of employees	654	605	1,259	558	524	1,082
Sales workers	# of employees	3,084	4,250	7,334	3,481	4,944	8,425
Administrative support workers	# of employees	77,623	37,668	115,291	65,757	30,519	96,276
Operatives ¹	# of employees	0	0	0	0	0	0
Service workers	# of employees	6	13	19	6	11	17
Total	# of employees	134,241	104,368	238,609	118,675	93,416	212,091

Notes:

1. Data reflects Wells Fargo's U.S. employees aligned to job categories as outlined by the U.S. EEOC job category definitions. EEO job categories have been omitted from the report where Wells Fargo did not have jobs aligned to these categories for a given reporting year. 2. Year-over-year fluctuation in job category totals may be attributed to realignment of jobs into EEO job categories, hiring, attrition, and employee movement within Wells Fargo.

3. Data is derived from actual Consolidated EEO-1 numbers from the respective reporting years, which typically reflects Wells Fargo's U.S. employee population as of Dec. 31 of each calendar year.

4. Numbers may differ from other Wells Fargo reports that count employees based on full-time equivalent methodology. Relevant EEO workforce data is compiled using data from Human Resources information system and reflects Wells Fargo U.S. workforce numbers only.

U.S. employees who self-identify within each race/ethnicity category and held a job in the specific EEOC job category $^{\rm 1,2,3,4}$

Job Category	Year	Caucasian/ White	Hispanic/ Latino	Black/ African American	Native Hawaiian/ Other Pacific Islander	Asian	American Indian/ Alaskan Native	Two or more races	Total
Executive/senior- level officials and	2021	487	25	43	0	118	5	10	688
managers	2020	121	3	8	0	12	2	0	146
First/mid-level	2021	16,609	4,529	2,702	76	2,365	106	716	27,103
officials and managers	2020	20,510	5,218	3,031	84	2,732	143	805	32,523
Desfassionals	2021	51,890	5,042	6,735	132	12,515	242	1,944	78,500
Professionals	2020	55,503	5,177	6,761	125	12,268	262	1,941	82,037
Technicians	2021	729	71	89	3	153	5	32	1,082
rechnicians	2020	852	71	105	4	192	5	30	1,259
Sales workers	2021	5,459	1,332	528	28	771	29	278	8,425
Sales workers	2020	4,899	1,070	410	20	677	22	236	7,334
Administrative	2021	41,903	24,434	17,973	398	6,928	606	4,034	96,276
support workers	2020	49,774	29,830	21,506	491	8,204	693	4,793	115,291
Operatives ¹	2021	0	0	0	0	0	0	0	0
Operatives-	2020	0	0	0	0	0	0	0	0
Service workers	2021	3	1	11	0	0	1	1	17
Service workers	2020	3	1	14	0	0	1	0	19
Tatal	2021	117,080	35,434	28,081	637	22,850	994	7,015	212,091
Total	2020	131,662	41,370	31,835	724	24,085	1,128	7,805	238,609

1. Data reflects Wells Fargo's U.S. employees aligned to job categories as outlined by the U.S. Equal Employment Opportunity Commission (EEOC) job category definitions. EEO job categories have been omitted from the report where Wells Fargo did not have jobs aligned to these categories for a given reporting year.

2. Year-over-year fluctuation in job category totals may be attributed to realignment of jobs into EEO job categories, hiring, attrition, and employee movement within Wells Fargo.

3. Data is derived from actual Consolidated EEO-1 numbers from the respective reporting years, which typically reflects Wells Fargo's U.S. employee population as of Dec. 31 of each calendar year.

4. Numbers may differ from other Wells Fargo reports that count employees based on full-time equivalent methodology. Relevant EEO workforce data is compiled using data from HR information system and reflects Wells Fargo U.S. workforce numbers only.

U.S. female employees who self-identify within each race/ethnicity category and held a job in the specific EEOC job category^{1,2,3,4}

Job Category	Year	Caucasian/ White	Hispanic/ Latino	Black/ African American	Native Hawaiian/ Other Pacific Islander	Asian	American Indian/ Alaskan Native	Two or more races	Total
Executive/senior- level officials and	2021	188	11	27	0	38	2	3	269
managers	2020	40	1	3	0	4	0	0	48
First/mid-level	2021	8,073	2,886	1,736	37	1,072	70	409	14,283
officials and managers	2020	9,943	3,341	1,959	44	1,270	91	454	17,102
Professionals	2021	21,304	2,467	3,944	71	5,591	106	838	34,321
Professionais	2020	22,614	2,508	4,023	67	5,554	112	846	35,724
Technicians	2021	365	39	53	3	80	5	13	558
rechnicians	2020	439	40	60	4	95	5	11	654
Sales workers	2021	2,074	597	232	17	422	12	127	3,481
Sales workers	2020	1,893	482	185	14	371	10	129	3,084
Administrative	2021	27,308	16,915	13,403	289	4,724	445	2,673	65,757
support workers	2020	32,111	20,299	15,741	355	5,475	503	3,139	77,623
Operatives ¹	2021	0	0	0	0	0	0	0	0
Operatives	2020	0	0	0	0	0	0	0	0
Service workers	2021	0	1	4	0	0	1	0	6
Service workers	2020	0	1	4	0	0	1	0	6
Total	2021	59,312	22,916	19,399	417	11,927	641	4,063	118,675
TOLAI	2020	67,040	26,672	21,975	484	12,769	722	4,579	134,241

Notes

1. Data reflects Wells Fargo's U.S. employees aligned to job categories as outlined by the U.S. EEOC job category definitions. EEO job categories have been omitted from the report where Wells Fargo did not have jobs aligned to these categories for a given reporting year. 2. Year-over-year fluctuation in job category totals may be attributed to realignment of jobs into EEO job categories, hiring, attrition, and employee movement within Wells Fargo.

3. Data is derived from actual Consolidated EEO-1 numbers from the respective reporting years, which typically reflects Wells Fargo's U.S. employee population as of Dec. 31 of each calendar year.

4. Numbers may differ from other Wells Fargo reports that count employees based on full-time equivalent methodology. Relevant EEO workforce data is compiled using data from HR information system and reflects Wells Fargo U.S. workforce numbers only.

U.S. male employees who self-identify within each race/ethnicity category and held a job in the specific EEOC job category^{1,2,3,4}

Job Category	Year	Caucasian/ White	Hispanic/ Latino	Black/ African American	Native Hawaiian/ Other Pacific Islander	Asian	American Indian/ Alaskan Native	Two or more races	Total
Executive/senior- level officials and	2021	299	14	16	0	80	3	7	419
managers	2020	81	2	5	0	8	2	0	98
First/mid-level	2021	8,536	1,643	966	39	1,293	36	307	12,820
officials and managers	2020	10,567	1,877	1,072	40	1,462	52	351	15,421
Professionals	2021	30,586	2,575	2,791	61	6,924	136	1,106	44,179
Professionais	2020	32,889	2,669	2,738	58	6,714	150	1,095	46,313
Technicians	2021	364	32	36	0	73	0	19	524
rechnicians	2020	413	31	45	0	97	0	19	605
Sales workers	2021	3,385	735	296	11	349	17	151	4,944
Sales workers	2020	3,006	588	225	6	306	12	107	4,250
Administrative	2021	14,595	7,519	4,570	109	2,204	161	1,361	30,519
support workers	2020	17,663	9,531	5,765	136	2,729	190	1,654	37,668
Onerstives	2021	0	0	0	0	0	0	0	0
Operatives ¹	2020	0	0	0	0	0	0	0	0
Service workers	2021	3	0	7	0	0	0	1	11
Service workers	2020	3	0	10	0	0	0	0	13
Total	2021	57,768	12,518	8,682	220	10,923	353	2,952	93,416
TOLAI	2020	64,622	14,698	9,860	240	11,316	406	3,226	104,368

Notes

1. Data reflects Wells Fargo's U.S. employees aligned to job categories as outlined by the U.S. Equal Employment Opportunity Commission (EEOC) job category definitions. EEO job categories have been omitted from the report where Wells Fargo did not have jobs aligned to these categories for a given reporting year.

2. Year-over-year fluctuation in job category totals may be attributed to realignment of jobs into EEO job categories, hiring, attrition, and employee movement within Wells Fargo.

3. Data is derived from actual Consolidated EEO-1 numbers from the respective reporting years, which typically reflects Wells Fargo's U.S. employee population as of Dec. 31 of each calendar year.

4. Numbers may differ from other Wells Fargo reports that count employees based on full-time equivalent methodology. Relevant EEO workforce data is compiled using data from HR information system and reflects Wells Fargo U.S. workforce numbers only.

Environmental

Employee Resource Networks

Wells Fargo's Employee Resource Networks (ERNs) are open to all employees and are organized by employees connected by a shared background, experience, or other affinity. They were formed to elevate and increase visibility to historically underrepresented groups. With Wells Fargo's support, ERNs are focused on professional growth and education, community outreach, recruiting and retention, business development, and customer insight. There are approximately 65,624 memberships across Wells Fargo's Employee Resource Networks.





<u>Social</u>

Employees

Wells Fargo is committed to being an employer of choice — a company where people matter; teamwork is rewarded; everyone feels respected and empowered to speak up; diversity, equity, and inclusion are embraced; and how work gets done is just as important as getting the work done.

Culture

Wells Fargo is committed to a culture that attracts and retains the best people who help it become a better, stronger company. The company's culture is reinforced by a customer-centric focus, employee engagement and feedback, and expectations that guide how employees conduct themselves, work with customers and colleagues, and make decisions.

Company expectations are part of the culture from how employees develop and communicate, to how Wells Fargo evaluates performance and service of its customers and stakeholders.





Wells Fargo continues to refine its culture, instilling efficiency and effectiveness throughout, leveraging employee feedback to enhance the employee experience and drive improvements. Throughout the year, employees are invited to share their thoughts through surveys, town halls, and other means. Wells Fargo launched a new company-wide employee feedback platform called Loudspeaker at the end of 2021. Employees have submitted thousands of ideas, some of which have been implemented, leading to efficiencies, innovation, and employee engagement.

Competitive compensation

Wells Fargo's compensation program is linked to performance management and is designed to promote prudent risk management and reinforce its culture and operating standards:

The compensation principles include:

Pay for performance: Compensation is linked to company, line of business, and individual performance, including meeting regulatory expectations and creating long-term value consistent with the interests of shareholders.

Promote effective risk management: Compensation promotes effective risk management and discourages imprudent or excessive risk-taking.

Attract and retain talent: People are one of Wells Fargo's competitive advantages; therefore, compensation helps attract, motivate, and retain people with the skills, talent, and experience to drive superior long-term company performance.

The company is committed to providing fair, competitive, and equitable compensation. In November 2021, Wells Fargo announced an increase in its U.S. minimum hourly base pay in the majority of its markets. The minimum hourly pay range in the U.S. is \$18 to \$22, based on the cost of labor in each Wells Fargo market.

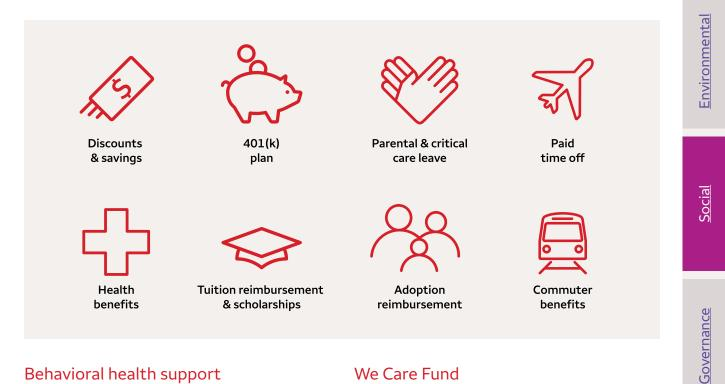
Pay equity review

Wells Fargo is committed to fair and equitable compensation practices, and we regularly review our compensation programs and practices for pay equity. Each year, the company engages a third-party consultant to conduct a thorough pay equity review of employee compensation, which considers gender, race, and ethnicity. The results of the 2021 review, after accounting for factors such as role, tenure, and geography, show that women at Wells Fargo continued to earn more than 99 cents for every \$1 earned by their male peers. In addition, U.S. employees of color continue to earn more than 99 cents for every \$1 earned by white peers. The results of Wells Fargo's most recent pay equity analysis and relevant commentary are available in the company's 2022 Proxy Statement.

Benefits

Wells Fargo provides eligible regular and part-time employees with a comprehensive set of benefits designed to protect their physical and financial health and to help them make the most of their financial future. It also provides employees with a variety of competitive employer-paid financial protection benefits including life insurance, critical illness insurance, short-term and long-term disability coverage, and business travel accident insurance. In many countries, Wells Fargo also provides additional top-up plans and flexible benefits options, such as personal accident coverage.

Employees may also participate in a stock purchase plan and take advantage of discounts on financial products, home mortgages, and more.



Behavioral health support

In addition to the mental health management benefits included in Wells Fargo's health plans, Employee Assistance Consulting (EAC) is a global resource that helps employees and their household members through difficult times.

Confidential individual consultations and referrals are available for personal and work-related concerns, including anxiety and depression, alcohol and drug use, stress management, relationship problems, grief and loss, and financial difficulties. Support is also available to employees affected by robberies, threats, domestic violence, disasters, and critical incidents.

We Care Fund

The company's internal We Care Fund additionally grants emergency aid to employees facing disasters and other severe financial hardships. This employee relief program is funded by Wells Fargo and employees who want to help colleagues in need.

Employee service and impact		Unit	2019	2020	2021	
	We Care Fund - dollars awarded ¹	USD (in millions)	5.6	27.2	1.2	
	We Care Fund - grants awarded ¹	# of grants	2,550	23,098	1,506	


Notes

1. The We Care Fund, a Wells Fargo employee relief fund, grants emergency aid to employees facing disasters and other severe financial hardships.

Work-life programs and the COVID-19 pandemic

Wells Fargo offers many benefits, programs, and work arrangements intended to provide employees with flexibility and work-life balance. During the COVID-19 pandemic, close to 100,000 Wells Fargo employees never left the workplace to ensure customers received the services and support they needed. Others transitioned to working from home. In March 2022, Wells Fargo began its Return to Office program for employees who had not been working from Wells Fargo offices during the pandemic.

Wells Fargo believes its success depends on becoming increasingly collaborative and innovative



Wells Fargo believes its success depends on becoming increasingly collaborative and innovative. The company benefits from employees seeing each other on a regular basis. When together, it is easier to build relationships, get in-the-moment coaching, identify career opportunities, and brainstorm ideas. Ultimately, when employees work together they learn more about the customers and communities the company serves and how to serve them better. With this in mind, Wells Fargo's approach emphasizes spending time together in the office, and also provides flexible work options for employees in certain jobs.

The company's expectation for employees working in a Wells Fargo location are based on what makes sense for different roles. For example, employees in customer-facing roles in branches, advisor locations, and other customer-facing locations, have been in the workplace for most of the COVID-19 pandemic. Employees in non-customer-facing support teams are primarily office-based, with flexibility. In practice, this may mean flexibility to have up to two days a week of remote work, and spending a minimum of three days a week in the office. Expectations for other roles, including operations, technology, and non-U.S. based employees, vary by business need. Wells Fargo understands the challenges faced during the pandemic and continues to look for ways to offer flexibility to more employees, while moving to an increasingly collaborative and innovative culture.

The company continues to monitor the COVID-19 situation and will make adjustments as necessary. The health and safety of employees and customers has been our top priority and has guided planning efforts. All employees globally may take up to four hours of paid time away for each vaccine appointment (including boosters). U.S. employees are additionally eligible to receive free COVID-19 test kits from Wells Fargo or through their medical plan, at no additional cost.

Employee training and development

Wells Fargo invests heavily in coaching and training for employees and managers because when our employees are properly supported, engaged, and confident in their skills, they're more effective leaders and can provide a better customer experience. The company invests approximately \$200 million annually in employee learning and development, which includes functional training, regulatory compliance, leadership and professional development, and early talent development programs for employees.

Training and development	Unit	2019	2020	2021
Total annual investment in employee learning and development	USD (in millions)	~250	~200	~204
Annual investment in employee learning and development per employee ¹	USD	~975	~793	~704
Average hours per employee of learning and development time ¹	# of hours	44.0	51.0	44.0
Employee completion of Diversity and inclusion 1: Foundations ²	% of employees	Not available	69.0	77.0
Employee completion of Diversity and inclusion 2: Understanding unconscious bias²	% of employees	Not available	83.0	88.0
Employee completion of trainings which contain a focus on discrimination and other topics related to human rights ³	% of employees	99.9	99.5	99.0
Employee completion of Information Security training⁴	% of employees	100.0	99.1	100.0
Employee completion of Anti-Harassment and Discrimination training⁵	% of employees	100.0	99.4	96.0

Notes

1. Data is based on the number of active, full-time equivalent employees.

2. All employees are offered training on diversity, equity, and inclusion. Completion is voluntary. The training courses were updated and released to employees in November 2019, and thus results for these courses are not available for 2019.

3. This training includes the company's safety training, which covers topics such as emergency response and a violence-free workplace and is assigned to all employees.

4. This training is assigned to all Wells Fargo employees.

5. This training is assigned to all U.S. employees.

In 2021, the Learning and Development team continued to support training virtually in response to COVID-19, and the company continues to implement enhancements to training programs to support more flexible delivery. Wells Fargo received five industry awards in 2021 in recognition of training excellence, including awards for programs in branch banking, small business, technology, and credit.

Leadership and professional development

Wells Fargo's leadership development training program contributes to the success of participating employees by partnering with them to drive learning that is strategic and effective. It is the company's mission to contribute to the growth and profitability of Wells Fargo by providing employees with the tools and training necessary for job excellence and career advancement.

Leadership training opportunities are provided through such programs as Leading Through Change and Transition, Extraordinary Leader, Coaching and Feedback in the Moment, and Crucial Conversations.


Employment impacts

As Wells Fargo continues transforming its businesses, the company recognizes that employees may be impacted, and strives to provide transparent communication so that employees are aware of the programs and opportunities available to support them.

In some cases, restructurings result in employee displacements or involuntary separations as a result of economic or operational factors. In the event of a workforce restructuring involving displacements in the U.S., Wells Fargo supports its employees and provides tools to assist them with career transitions, including:

- Wells Fargo's Displacement policy requires that all displaced employees in the U.S. are provided a 60-day notice period, unless otherwise required by business needs or federal, state, or local laws. Regardless of working or nonworking status, employees are still considered actively employed during the entire notice period.
- Employees are eligible for eight to 52 weeks of severance pay, based on years of service.

- Wells Fargo offers displaced employees Career Transition Services through an external vendor.
- Employees and their household family members can seek free, voluntary, confidential consultation and support for any concerns and challenges with Employee Assistance Consulting (EAC), a team of behavioral health professionals.



In countries where Wells Fargo operates outside of the U.S., the practices of managing redundancies or displacements, and workforce restructuring, vary based on legal and regulatory requirements, and local market practices. International support may include enhanced severance pay arrangements, employee assistance programs, and career transition services.

Employee safety and health

Wells Fargo recognizes the importance of providing a safe and healthy environment for employees, customers, and others who are on its premises. The company designed and implemented programs to help reduce the frequency and severity of injuries and illnesses. Wells Fargo also makes special accommodations available to help injured employees return to work when they are able.

Wells Fargo is required to comply with applicable facility-related, legally mandated standards for workplace safety and health in the countries and communities in which it operates. Employees are responsible for following safe work practices and for reporting any unsafe working conditions.

Newly hired employees are expected to complete safety and health training, and certain employee groups have quarterly refresher training requirements. Additionally, it is expected that managers provide training on job-specific hazards at the time of an employee's initial assignment and to provide retraining whenever:

- New substances, processes, procedures, or equipment are introduced into the workplace that represent a new hazard.
- The manager is made aware of a new or previously unrecognized safety or health hazard.
- An employee is given a new job assignment and has not received training for that assignment.

Given the nature of Wells Fargo's business, cumulative trauma injuries, which are injuries that occur as a result of repetitive activity, and those resulting from slips, trips, and falls, are the most common workplace injuries. Training and awareness resources on these and other topics are accessible for all employees internally via the company's intranet. At some locations where cumulative trauma injuries could have higher frequency rates, the Site Ergonomic Coordinator Program provides access to on-site Wells Fargo employees trained in hazard identification and basic office ergonomics. Emergency Response and Violence-Free Workplace training is also provided on an annual basis.

Addressing harassment in the workplace

Harassment is against Wells Fargo policy, may violate the law, and will not be tolerated in the workplace or at work-related events. The company prohibits any form of harassment, including sexual harassment, of any employee, contingent resource, vendor, employment applicant, or customer on the basis of an individual's race, color, gender, national origin, religion, age, sexual orientation, gender identity, gender expression, genetic information, physical or mental disability, pregnancy, marital status, hairstyles or hair texture, status as a protected veteran, or any other status protected by federal, state, or local law in the U.S.

Governance



Environmental

<u>Social</u>

Governance

Corporate governance and ethics



Wells Fargo's Board of Directors is committed to sound and effective corporate governance practices.

Execution of Wells Fargo's sustainability initiatives is coordinated by the Public Affairs team, including groups such as: Sustainability, Social Impact, Communications and Brand Management, and Government Relations and Public Policy, in partnership with businesses and functions across the company. Various management councils and committees provide senior leadership steering and challenge, with formal governance provided by the company's risk and control committees. At the Board level, the Governance and Nominating Committee (PDF) is responsible for overseeing the Company's corporate governance practices, and the Corporate Responsibility Committee (PDF) provides primary oversight for significant strategies, policies, and programs related to social and public responsibility.

Board of Directors

The Board remains focused on regular enhancement of its composition, oversight, and governance practices, and on Board succession planning to enable it to continue to oversee the company and its business effectively.

Wells Fargo's Board has adopted <u>Corporate Governance Guidelines (PDF)</u>, which provide the framework for the governance of the Board and the company, including maintaining the independence of a significant majority of the directors on the Board, and all members of the Audit, Governance and Nominating, Human Resources, and Risk Committees. Additionally, the Board adopted the Director Independence Standards, which are appended to the Corporate Governance Guidelines. These Director Independence Standards consist of the New York Stock Exchange's "bright line" standards of independence, as well as additional standards.

Over the past few years, the Board has undergone significant refreshment to enhance the financial services, regulatory, financial reporting, business operations, and corporate governance skills and experiences represented on the Board. The Board's current composition is a result of a thoughtful process informed by the Board's own evaluation of its composition and effectiveness, and feedback received from shareholders and other stakeholders.

Board diversity ¹	Unit	2020	2021	2022
Executive directors ²	# of directors	1	1	1
Independent directors ³	# of directors (%)	11 of 12 (92)	11 of 12 (92)	13 of 14 (93)
Total number of directors ³	# of directors	12	12	14
Average tenure of independent directors	# of years	2.6	2.4	3.5
Women on Board of Directors	# of directors (%)	3 of 12 (25)	3 of 12 (25)	5 of 14 (36)
Racial/ethnic diversity on Board of Directors	# of directors (%)	3 of 12 (25)	3 of 12 (25)	4 of 14 (29)
Directors with ESG qualifications/experience	# of directors (%)	1 of 12 (8)	1 of 12 (8)	4 of 14 (29)
Directors with financial services risk expertise	# of directors (%)	5 of 12 (42)	5 of 12 (42)	6 of 14 (43)

Notes

1. Data regarding board diversity relates to directors included in Wells Fargo & Company's Proxy Statement for the respective year.

2. Executive directors are employees of the company serving in an executive function (for example, CEO) who also serve on its Board of Directors.

3. Independent directors are determined under the company's Director Independence Standards, which are appended to the company's Corporate Governance Guidelines. These Director Independence Standards consist of the NYSE's "bright line" standards of independence, as well as additional standards known as categorical standards of independence, adopted by the company's Board of Directors.

References

Corporate Governance Guidelines (PDF)

Executive compensation

The Board plays an important role in overseeing the company's performance management and incentive compensation programs through its Human Resources Committee (HRC). Among other responsibilities, the HRC approves the company's compensation philosophy and principles, and oversees executive compensation, human capital risk, and human capital management.

Executive compensation	Unit	2019	2020	2021
Annualized total CEO compensation ¹	USD	36,288,490	20,392,046	21,350,906
Median employee annual total compensation (excluding CEO) ²	USD	65,931	74,416	73,578
Pay ratio ^{1,3}		550:01	274:01	290:1

Notes

1. The annualized total CEO compensation is equal to the CEO's compensation as reported in the Summary Compensation Table. For 2019, CEO Charlie Scharf's reported compensation included a one-time award of restricted share rights with a grant date fair value of \$28,788,490 granted in connection with his hire.

2. The methodology for determining median employee annual total compensation is set forth in Wells Fargo's Proxy Statement.

3. Pay ratio is the annual total CEO compensation divided by the median employee annual total compensation.

Code of Ethics and Business Conduct

The <u>Wells Fargo Code of Ethics and Business Conduct (PDF)</u> provides guidance on the ethical behavior expected of all employees and Board members. The Code reinforces Wells Fargo's commitment to always do what's right by its customers, employees, communities, and stakeholders, and every employee is required to complete related training annually. The Code covers the following topics including, but not limited to: anti-bribery and corruption, antitrust, insider dealings, gifts, conflicts of interest, controls, money laundering, discrimination, confidentiality of information, and whistleblowing.

Training - Code of ethics and business conduct	Unit	2019	2020	2021	
Active learners that completed Anti-bribery and corruption training	%	99.8	100.0	100.0	



Risk management

Every employee has a role in managing risk at Wells Fargo. The company's Risk Management Framework sets forth core principles for managing and governing risk. Senior management sets the tone at the top by supporting a strong culture, defined by the company's expectations¹, that guides how employees conduct themselves and make decisions. The Board holds senior management accountable for establishing and maintaining this culture and for effectively managing risk.

Bank Secrecy Act and Anti-Money Laundering program

Wells Fargo's risk-based global Bank Secrecy Act and Anti-Money Laundering (BSA/AML) program is designed to comply with applicable BSA/AML laws commensurate with Wells Fargo's risk profile. The program is approved by Wells Fargo's Board of Directors through its Risk Committee. The BSA/AML Program encompasses requirements specifically related to BSA/AML compliance risks and includes the following core elements: BSA officer, policies, risk assessments, gap analyses, testing, training, data analytics, customer due diligence, sanctions screening, transaction monitoring, reporting, other internal controls,

and independent audit.

Global sanctions

Wells Fargo has implemented a comprehensive risk-based sanctions compliance program designed to ensure compliance with applicable economic sanctions laws and regulations in every jurisdiction in which it operates.

Anti-bribery and corruption

Wells Fargo has zero tolerance for bribery and corruption in any form. The Anti-Bribery and Corruption (ABC) program was reasonably designed to comply with the U.S. Foreign Corrupt Practices Act, the United Kingdom Bribery Act 2010, and applicable ABC laws in the jurisdictions where Wells Fargo does business or seeks to do business.

Policy advocacy

Wells Fargo's Government Relations and Public Policy team manages the company's legislative and political activities in a manner consistent with good corporate governance practices.

- Wells Fargo participates in the U.S. public policy arena on a wide range of issues that may impact the company. The company discloses federal lobbying activities in accordance with the Lobbying Disclosure Act (LDA), which requires quarterly reports to be filed with the United States Congress.
- Wells Fargo's Political Action Committees (PACs) are funded through voluntary contributions from eligible exempt employees, and managed by the Government Relations and Public Policy team. Wells Fargo's PACs report to the Federal Elections Committee and/or to state agencies, as required by law.
- Pursuant to company policies, Wells Fargo does not use company money or resources to influence any U.S. domestic or foreign candidate elections. It does not use company money to financially support candidate campaign committees, political parties, or caucuses, and does not make independent expenditures on other political committees, or partake in other types of election-related activity.

The Board's Corporate Responsibility Committee oversees the company's significant Government Relations strategies, policies, and programs.

Information on the Wells Fargo Political Action Committee and corporate political spending can be found on the <u>Government Relations and Public Policy</u> page on wellsfargo.com.

Public policy lobbying and corporate Political Action Committee (PAC) spending	Unit	2019	2020	2021	
Spending on federal lobbying activities ¹	USD	5,010,000	4,424,237	3,830,000	
Corporate PAC contributions ²	USD	763,250	1,010,750	741,700	

Notes

1. Federal lobbying activities are disclosed under the Lobbying Disclosure Act (LDA), which requires reports to be filed quarterly with the United States Congress. LDA reports are available for review on the U.S. House website.

2. Contributions to federal and state committees from the employee-funded PAC.

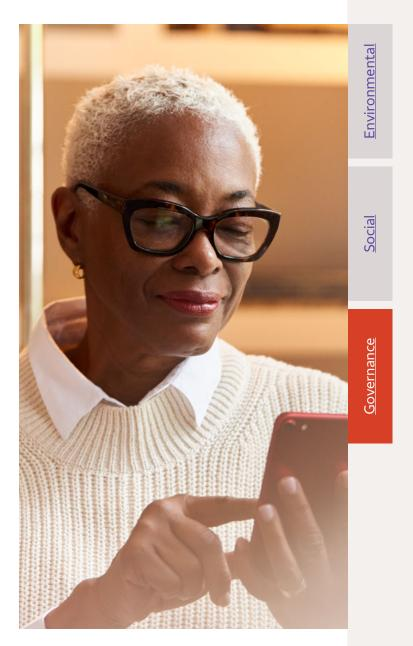
References

<u>Government Relations and Public Policy</u> <u>Wells Fargo Political Action Committees contributions (PDF)</u>

Information and cybersecurity

Wells Fargo's Information and Cyber Security organization is dedicated to protecting Wells Fargo systems, networks, and data, including customer and employee data, through the design, execution, and oversight of the Information Security Program. The Information and Cyber Security organization is led by the Chief Information Security Officer, who reports to the head of Wells Fargo Technology. The Board's Risk Committee annually approves the Information Security Program.

Wells Fargo's Information Security Program is designed to comply with applicable laws and regulations that are evolving and increasingly complex, and is based on industry standards and best practices from the National Institute of Standards and Technology (NIST) Cybersecurity Framework, the International Organization for Standardization (ISO) 27001/27002 Standards on Information Security Management, and Federal Financial Institutions Examination Council (FFIEC) IT Handbook. Wells Fargo businesses and employees, as well as vendors, non-employees, and third parties with access to systems or sensitive information, are required to adhere to the Information Security Program's policies, procedures, and requirements.



Social

Privacy protection

Managing privacy risk is the responsibility of every Wells Fargo employee. Wells Fargo mandates company-wide privacy training, in addition to requiring comprehensive business line procedures to minimize data privacy risk.

The company's businesses strive to effectively manage risks associated with collecting, processing, and retaining and disposing of personal data pertaining to customers and employees.



Privacy Center

The <u>Wells Fargo Privacy Center</u> web portal is a resource for individuals to make requests to see certain personal data about themselves, or ask to delete certain data that Wells Fargo's businesses, located in the U.S., have collected from them, subject to several exceptions and exemptions, which are explained in the <u>Privacy Center Important Information (PDF)</u>. More information about the types of data Wells Fargo collects, how it is used, and choices available to individuals, is available on <u>Wells Fargo's Privacy, Cookies, Security, and Legal</u> page.

Understanding environmental and social impacts

Wells Fargo's Environmental and Social Impact Management Framework (PDF) and associated policy help to identify, evaluate, and manage the potential environmental and social impacts associated with the company's business activities.

The Environmental and Social Impact Management Framework, which applies to global businesses with commercial customer relationships, is informed by globally recognized standards and best practices, including:

- Equator Principles
- UN Guiding Principles on Business and Human Rights
- UK Modern Slavery Act (UK MSA)
- International Finance Corporation (IFC)
 Performance Standards
- Task Force on Climate-Related Financial Disclosures (TCFD)

In accordance with its policy, Wells Fargo assesses customers and transactions for environmental and social factors that have the potential to impact various risk types, including reputation risk, credit risk, and strategic risk. This includes additional due diligence on sensitive industries such as oil and gas, coal and metal mining, arms and armaments, consumer finance, and in-scope Equator Principles transactions.

Wells Fargo recognizes that all companies have a responsibility to respect human rights and prevent modern slavery from occurring in their operations, including their supply chain.

In 2021, Wells Fargo engaged a third-party law firm with expertise in business and human rights to undertake a Human Rights Impact Assessment (HRIA). In 2022, the company published the Priority Recommendations of the Wells Fargo <u>Human Rights</u> <u>Impact Assessment (PDF)</u> and actions in response, as well as its updated <u>Human Rights Statement (PDF)</u>.


In addition, the company outlined its strategies, policies, and programs related to the prevention of modern slavery, including human trafficking in the <u>UK Modern Slavery Act (UK MSA) Statement</u>.

Appendix

Environmental

<u>Social</u>

Alignment with the United Nations Sustainable Development Goals



Wells Fargo recognizes that it has a responsibility to do its part to help address the many global challenges facing the communities the company serves. Wells Fargo is committed to strengthening its business for the future. The United Nations (UN) Sustainable Development Goals (SDGs), a universal framework for accomplishing 17 desired global outcomes by 2030, serves as a guide for integrating sustainability more deeply into the company's businesses. As part of Wells Fargo's commitment to communities, it continues to provide both capital and financial solutions, which support the UN SDGs. The seven goals above have been identified by Wells Fargo as its sustainability priorities.

Sustainability Accounting Standards Board (SASB) Index

Wells Fargo's SASB response is related to the Financials sector. The company reports on topics for the following industry categories: Asset Management and Custody Activities, Consumer Finance, Mortgage Finance, Investment Banking and Brokerage, and Commercial.

Disclosure topic	Accounting metric	Response/ Disclosure location
Business Ethics		
FN-CB-510a.1 FN-IB-510a.1 FN-AC-510a.1	Total amount of monetary losses as a result of legal proceedings associated with fraud, insider trading, anti-trust, anti-competitive behavior, market manipulation, malpractice, or other related financial industry laws or regulations	Wells Fargo 2021 Annual Report (PDF), Note 15: Legal Actions, page 153
FN-AC-510a.2 FN-CB-510a.2 FN-IB-510a.2	Description of whistleblower policies and procedures	Wells Fargo ESG Report, <u>Code of Ethics and</u> <u>Business Conduct</u> <u>Wells Fargo Code of Ethics and Business</u> <u>Conduct (PDF)</u>

Professional Integrity

FN-IB-510b.2	Number of mediation and arbitration cases associated with professional integrity, including duty of care, by party	Wells Fargo 2021 Annual Report (PDF), Note 15: Legal Actions, page 153
FN-IB-510b.3	Total amount of monetary losses as a result of legal proceedings associated with professional integrity, including duty of care	Wells Fargo 2021 Annual Report (PDF), Note 15: Legal Actions, page 153
FN-IB-510b.4	Description of approach to ensuring professional integrity, including duty of care	Wells Fargo ESG Report, <u>Corporate governance</u> and ethics. <u>Wells Fargo Code of Ethics and Business</u> <u>Conduct (PDF)</u>
		<u>Wells Fargo 2022 Proxy Statement (PDF),</u> Human capital management, page 51

Disclosure topic Accounting metric

Response/ Disclosure location

Customer Privacy

	,	
FN-CF-220a.1	Number of account holders whose information is used for secondary purposes	Wells Fargo does not publicly disclose this information. For additional information regarding customer privacy and data security, please refer to: <u>Wells Fargo 2021 Annual Report</u> <u>(PDF)</u> , Risk Management, page 60 Wells Fargo ESG Report, <u>Privacy protection</u>
FN-CF-220a.2	Description of approach to identifying and addressing data security risks	Wells Fargo ESG Report, <u>Information and</u> cybersecurity, <u>Privacy protection</u> <u>Wells Fargo 2021 Annual Report (PDF)</u> , Risk Management, page 31; Risk Factors, page 72

Discriminatory Lending

FN-MF-270b.2	Total amount of monetary losses as a result of legal proceedings associated with discriminatory mortgage lending	Wells Fargo does not publicly disclose incidents of discrimination and corrective actions taken.
FN-MF-270b.3	Description of policies and procedures for ensuring nondiscriminatory mortgage origination	Wells Fargo responsible lending - What It Means at Wells Fargo

Employee Diversity and Inclusion

FN-AC-330a.1 FN-IB-330a.1	Percentage of gender and racial/ethnic group representation for (1) executive management, (2) non-executive management, (3) professionals, and (4) all other employees	Wells Fargo ESG Report, <u>Diversity, equity, and</u> inclusion, Employee resource networks		
Employee Incentives and Risk Taking				

FN-IB-550b.3Discussion of policies around supervision, control,
and validation of traders' pricing of Level 3 assets
and liabilitiesWells Fargo 2021 Annual Report (PDF), Note 17:
Fair Values of Assets and Liabilities, page 164

Environmental Risk to Mortgaged Properties

Disclosure topic Accounting metric

Response/ Disclosure location

Financial Inclusion and Capacity Building

FN-CB-240a.1	(1) Number and (2) amount of loans outstanding qualified to programs designed to promote small business and community development	
FN-CB-240a.2	(1) Number and (2) amount of past due and nonaccrual loans qualified to programs designed to promote small business and community development	Wells Fargo ESG Report, <u>Supporting customer</u> and communities, Small business growth
FN-CB-240a.3	Number of no-cost retail checking accounts provided to previously unbanked or underbanked customers	philanthropy
FN-CB-240a.4	Number of participants in financial literacy initiatives for unbanked, underbanked, or underserved customers	

Incorporation of Environmental, Social, and Governance Factors in Credit Analysis

FN-CB-410a.1	Commercial and industrial credit exposure, by industry	<u>Wells Fargo 2021 Annual Report (PDF)</u> , Table 16, page 36
FN-CB-410a.2	Description of approach to incorporation of environmental, social, and governance (ESG) factors in credit analysis	Wells Fargo ESG Report, <u>Wells Fargo's key ESG</u> themes & focus areas

Incorporation of Environmental, Social, and Governance Factors in Investment Banking and Brokerage Activities

FN-IB-410a.2	(1) Number and (2) total value of investments and loans incorporating integration of environmental, social, and governance (ESG) factors, by industry	Wells Fargo ESG Report, <u>Wells Fargo's key ESG</u> themes & focus areas, <u>Housing affordability</u> solutions
FN-IB-410a.3	Description of approach to incorporation of environmental, social, and governance (ESG) factors in investment banking and brokerage activities	Wells Fargo ESG Report, <u>Understanding</u> environmental and social impacts

Disclosure topic	Accounting metric	Response/ Disclosure location	
Incorporation of Environmental, Social, and Governance Factors in Investment Management and Advisory			
FN-AC-410a.2	Description of approach to incorporation of ESG factors in investment and/or wealth management processes and strategies	Wells Fargo ESG Report, <u>Understanding</u> environmental and social impacts	
FN-AC-410a.3	Description of proxy voting and investee engagement policies and procedures	Wells Fargo 2022 Proxy Statement (PDF), Investor Engagement Program, page 3; Shareholder Proposals, page 112	
Lending Practice	S		
FN-MF-270a.3	Total amount of monetary losses as a result of legal proceedings associated with communications to customers or remuneration of loan originators	Wells Fargo 2021 Annual Report (PDF), Note 15: Legal Actions, page 153	
Selling Practices			
FN-CF-270a.4	(1) Number of complaints filed with the Consumer Financial Protection Bureau (CFPB), (2) percentage with monetary or non-monetary relief, (3) percentage disputed by consumer, (4) percentage that resulted in investigation by the CFPB	Wells Fargo does not publicly disclose this information. However, this information is disclosed publicly on the <u>Consumer Financial</u> <u>Protection Bureau website</u>	
FN-CF-270a.5	Total amount of monetary losses as a result of legal proceedings associated with selling and servicing of products	Wells Fargo 2021 Annual Report (PDF), Note 15: Legal Actions, page 153	
Transparent Information and Fair Advice for Customers			
FN-AC-270a.2	Total amount of monetary losses as a result of legal proceedings associated with marketing and communication of financial product-related information to new and returning customers	<u>Wells Fargo 2021 Annual Report (PDF)</u> , Note 15: Legal Actions, page 153	
FN-AC-270a.3	Description of approach to informing customers about products and services	Wells Fargo ESG Report, <u>Supporting customers</u> and communities, Financial health <u>Wells Fargo Code of Ethics and Business</u> <u>Conduct (PDF)</u>	

Disclosure topic	Accounting metric	Response/ Disclosure location
Activity Metrics		
FN-MF-000.A	(1) Number and (2) value of mortgages originated by category: (a) residential and (b) commercial	Wells Fargo 2021 Annual Report (PDF), Consumer Banking and Lending - income statement and selected metrics, pages 15-16
FN-MF-000.B	(1) Number and (2) value of mortgages purchased by category: (a) residential and (b) commercial	<u>Wells Fargo 2021 Annual Report (PDF)</u> , Note 9: Mortgage Banking Activities, pages 141-142
FN-IB-000.A	(1) Number and (2) value of (a) underwriting, (b) advisory, and (c) securitization transactions	Wells Fargo 2021 Annual Report (PDF), WIM advisory assets, page 23; Note 8: Securitizations and Variable Interest Entities, pages 136-140
FN-IB-000.C	1) Number and (2) value of market making transactions in (a) fixed income, (b) equity, (c) currency, (d) derivatives, and (e) commodity products	<u>Wells Fargo 2021 Annual Report (PDF),</u> Corporate and Investment Banking - income statement and selected metrics, page 20
FN-AC-000.A	(1) Total registered and (2) total unregistered assets under management (AUM)	Wells Fargo 2021 Annual Report (PDF), WFAM assets under management, page 26
FN-AC-000.B	Total assets under custody and supervision	Wells Fargo 2021 Annual Report (PDF), Corporate and Investment Banking - balance sheet, page 21
FN-CB-000.B	(1) Number and (2) value of loans by segment: (a) personal, (b) small business, and (c) corporate	<u>Wells Fargo 2021 Annual Report (PDF),</u> Consumer Banking and Lending - balance sheet, page 17
		Commercial Banking - balance sheet, page 19;
		Corporate and Investment Banking - balance sheet, page 21

Environmental

Global Reporting Initiative (GRI) Index

Wells Fargo's ESG Report was developed in accordance with the Global Reporting Initiative Standards (GRI) "Core" option and contain many elements of the "Comprehensive" option.

Disclosure number	Disclosure name	Disclosure location	
GRI 2: General disclosures The organization and its reporting practices			
2-1	Organizational details	Wells Fargo & Company (WFC) Mailing Addresses <u>Wells Fargo 2021 Annual Report (PDF)</u> , Wells Fargo & Co., page 204	
2-2	Entities included in the organization's sustainability reporting	Wells Fargo 2021 Annual Report (PDF), Note 1, Summary of significant accounting policies, page 95	
2-3	Reporting period, frequency and contact point	Wells Fargo 2021 Annual Report (PDF), Note 1, Summary of significant accounting policies, page 95 corporateresponsibility@wellsfargo.com	
2-4	Restatements of information	Wells Fargo ESG Report, <u>Operational Sustainability</u> , Scope 1 and Scope 2 (location & market based) Emissions, Note 3; Scope 3 emissions, Note 4 Wells Fargo ESG Report, <u>Small business growth philanthropy</u> , Open for Business Fund, Note 3	
2-5	External assurance	Environmental Data Assurance (PDF)	

Activities and workers

2-6	Activities, value chain, and other business relationships	Wellsfargo.comWells Fargo ESG Report, About Wells Fargo, Supplier engagementWells Fargo 2021 Annual Report (PDF), Wells Fargo & Co., page 204Wells Fargo Stories
2-7	Employees	Wells Fargo ESG Report, <u>Employees</u>

Social

Disclosure number	Disclosure name	Disclosure location
Governance		
2-9	Governance structure and composition	Wells Fargo ESG Report, <u>Corporate governance and ethics</u> <u>Wells Fargo Leadership and Governance</u> <u>Wells Fargo 2022 Proxy Statement (PDF)</u> , Board leadership and composition highlights summary, page iii; Board Composition pages 15-26
2-10	Nomination and selection of the highest governance body	Wells Fargo ESG Report, <u>Board of directors</u> <u>Wells Fargo 2022 Proxy Statement (PDF)</u> , Director election standard and nomination process, page 27
2-11	Chair of the highest governance body	Wells Fargo ESG Report, <u>Board of directors</u> <u>Wells Fargo 2022 Proxy Statement (PDF)</u> , Strong independent Board leadership, page 19 <u>Wells Fargo Leadership and Governance</u>
2-12	Role of the highest governance body in overseeing the management of impacts	Wells Fargo ESG Report, <u>Wells Fargo's key ESG themes & focus</u> areas, <u>Corporate governance and ethics</u> , <u>Culture</u> <u>Wells Fargo 2022 Proxy Statement (PDF)</u> , The journey: redefining culture, page 51 <u>Wells Fargo 2022 Proxy Statement (PDF)</u> , The Board's role in risk oversight, pages 31-34 <u>Wells Fargo Corporate Responsibility Committee Charter (PDF)</u>
2-13	Delegation of responsibility for managing impacts	Wells Fargo ESG Report, <u>Corporate governance and ethics</u> Wells Fargo Leadership and Governance, <u>Corporate</u> Responsibility Committee
2-14	Role of the highest governance body in sustainability reporting	Wells Fargo ESG Report, Corporate governance and ethics
2-15	Conflicts of interest	Wells Fargo ESG Report, <u>Code of Ethics and Business Conduct</u> , Alignment with the United Nations Sustainable Development Goals
2-16	Communication of critical concerns	How to Contact the Board of Directors Wells Fargo 2022 Proxy Statement (PDF), Year-round engagement process, page 3; Communicating with the Board, page 22; Board of Directors and Human Resources Committee, page 57
2-17	Collective knowledge of the highest governance body	Wells Fargo ESG Report, <u>Governance</u> <u>Wells Fargo 2022 Proxy Statement (PDF)</u> , Board qualifications and experience, page 17
2-18	Evaluation of the performance of the highest governance body	Wells Fargo ESG Report, <u>Board of directors</u> <u>Wells Fargo 2022 Proxy Statement (PDF)</u> , Comprehensive annual evaluation of Board effectiveness, pages 35-39
2-19	Remuneration policies	Wells Fargo ESG Report, <u>Executive compensation</u> , <u>Code of Ethics</u> and <u>Business Conduct</u> <u>Wells Fargo 2022 Proxy Statement (PDF)</u> , Director compensation, page 42; Incentive compensation risk management, page 59; Executive compensation, pages 88-98 <u>Wells Fargo Corporate Governance Guidelines (PDF)</u> , page 5

Disclosure number	Disclosure name	Disclosure location
2-20	Process to determine remuneration	Wells Fargo ESG Report, <u>Executive compensation</u> , <u>Code of Ethics</u> and <u>Business Conduct</u>
		<u>Wells Fargo 2022 Proxy Statement (PDF)</u> , Director compensation, page 42; Incentive compensation risk management, page 59; Executive compensation, pages 88-98
		Wells Fargo Human Resources Committee Charter (PDF)
		Wells Fargo Corporate Governance Guidelines (PDF)
2-21	Annual total compensation ratio	<u>Wells Fargo 2022 Proxy Statement (PDF)</u> , CEO pay ratio and median annual total compensation, page 62
		Wells Fargo ESG Goals and Performance Data, <u>Executive</u> compensation

Strategy, policies and practices

	•	
2-22	Statement on sustainable development strategy	Wells Fargo ESG Report, <u>A letter from the CEO</u> Wells Fargo 2021 Annual Report (PDF), pages II-XIV
2-23	Policy commitments	Wells Fargo ESG Report, Risk management, Code of Ethics and Business ConductEnvironmental and Social Impact Management Framework (PDF)Wells Fargo 2022 Proxy Statement (PDF), Human capital management, pages 51-62Wells Fargo Code of Ethics and Business Conduct (PDF)
2-24	Embedding policy commitments	Wells Fargo Code of Ethics and Business Conduct (PDF)Wells Fargo Corporate Governance Guidelines (PDF)Environmental and Social Impact Management Framework(PDF)Human Rights Statement (PDF)UK Modern Slavery Act Statement (PDF)
2-25	Processes to remediate negative impacts	Wells Fargo Code of Ethics and Business Conduct (PDF)
2-26	Mechanisms for seeking advice and raising concerns	Wells Fargo ESG Report, <u>Code of Ethics and Business Conduct</u> Wells Fargo Code of Ethics and Business Conduct (PDF), page 7
2-27	Compliance with laws and regulations	Wells Fargo 2021 Annual Report (PDF), Note 15, Legal actions, pages 153-155
2-28	Membership associations	Wells Fargo Memberships and Commitments
Stakeholder engag	jement	

 2-29
 Approach to stakeholder engagement
 Wells Fargo ESG Report, Wells Fargo's key ESG themes & focus areas

 Wells Fargo 2022 Proxy Statement (PDF), Reporting and evaluation of investor feedback, page 3

Material topic disclosures

Disclosure number		Disclosure name	Disclosure location	
GRI 3: 1	GRI 3: Material topics			
3-1	Material Topics	Process to determine material topics	Wells Fargo ESG Report, <u>Wells Fargo's key ESG themes & focus areas</u>	
3-2	Material Topics	List of material topics	Wells Fargo ESG Report, Wells Fargo's key ESG themes & focus areas	
3-3	Material Topics	Management of material topics	Wells Fargo ESG Report, <u>Risk management</u> , <u>Code of Ethics and</u> <u>Business Conduct</u> <u>Environmental and Social Impact Management Framework (PDF)</u> <u>Wells Fargo Code of Ethics and Business Conduct (PDF)</u>	

Environment

GRI 301: Materials

301-1	Materials	Materials used by weight or volume	Wells Fargo ESG Report, Operational sustainability
301-2	Materials	Recycled input materials used	Wells Fargo ESG Report, Operational sustainability
301-3	Materials	Reclaimed products and their packaging materials	Wells Fargo ESG Report, Operational sustainability
GRI 302	2: Energy		
302-1	Energy	Energy consumption within the organization	Wells Fargo ESG Report, Operational sustainability, Growing the renewable energy supply
302-2	Energy	Energy consumption outside the organization	Wells Fargo ESG Report, Operational sustainability, Growing the renewable energy supply
302-3	Energy	Energy intensity	Wells Fargo ESG Report, Operational sustainability, Growing the renewable energy supply
302-4	Energy	Reduction of energy consumption	Wells Fargo ESG Report, Operational sustainability, Growing the renewable energy supply
GRI 303	3: Water and efflu	uents	
202 5			

303-5	Water and Effluents	Water consumption	Wells Fargo ESG Report, Operational sustainability
-------	------------------------	-------------------	--

Disclosure number		Disclosure name	Disclosure location	
GRI 305: Emissions				
305-1	Emissions	Direct (Scope 1) GHG emissions	Wells Fargo ESG Report, Operational sustainability	
305-2	Emissions	Energy indirect (Scope 2) GHG emissions	Wells Fargo ESG Report, Operational sustainability	
305-3	Emissions	Other indirect (Scope 3) GHG emissions	Wells Fargo ESG Report, <u>Operational sustainability</u> Wells Fargo CO2eMission SM	mental
305-4	Emissions	GHG emissions intensity	Wells Fargo ESG Report, <u>Operational sustainability</u> Wells Fargo CO2eMission SM	Environmental
305-5	Emissions	Reduction of GHG emissions	Wells Fargo ESG Report, <u>Operational sustainability</u> Wells Fargo CO2eMission SM	
GRI 306	5: Waste			
306-2	Effluents and Waste	Waste by type and disposal method	Wells Fargo ESG Report, Operational sustainability	<u>Social</u>
306-4	Effluents and Waste	Transport of hazardous waste	Wells Fargo ESG Report, Operational sustainability	
Social impact GRI 411: Rights of Indigenous Peoples				
411-1	Rights of Indigenous peoples	Incidents of violations involving rights of Indigenous peoples	Wells Fargo ESG Report, <u>Understanding environmental and social</u> <u>impacts</u> <u>Wells Fargo Indigenous Peoples Statement (PDF)</u>	<u>Governance</u>
GRI 415: Public policy				
415-1	Public Policy	Political contributions	Wells Fargo ESG Report, Policy advocacy	

Diversity, equity, and inclusion

GRI 405: Diversity and equal opportunity

405-1	Diversity and Equal Opportunity	Diversity of governance bodies and employees	Wells Fargo ESG Report, Board of directors, Diversity, equity and inclusion
405-2	Diversity	Ratio of basic salary	Wells Fargo ESG Report, <u>Pay equity review</u>
	and Equal	and remuneration of	<u>Wells Fargo 2022 Proxy Statement (PDF)</u> , Pay equity review,
	Opportunity	women to men	page 61

62

Additional topic-specific disclosures

Disclosure number		Disclosure name	Disclosure location		
GRI 403	GRI 401: Employment				
401-2	Employment	Benefits provided to full- time employees that are not provided to temporary or part-time employees	Wells Fargo ESG Report, <u>Employees</u> , <u>Benefits</u> Wells Fargo Benefits		
GRI 403	3: Occupational h	ealth and safety			
403-1	Occupational Health and Safety	Occupational health and safety management system	Wells Fargo ESG Report, Employee safety and health		
403-2	Occupational Health and Safety	Hazard identification, risk assessment, and incident investigation	Wells Fargo ESG Report, Employee safety and health		
403-3	Occupational Health and Safety	Occupational health services	Wells Fargo ESG Report, Employee safety and health		
403-4	Occupational Health and Safety	Worker participation, consultation, and communication on occupational health and safety	Wells Fargo ESG Report, Employee safety and health		
403-5	Occupational Health and Safety	Worker training on occupational health and safety	Wells Fargo ESG Report, <u>Employee safety and health</u>		
403-6	Occupational Health and Safety	Promotion of worker health	Wells Fargo ESG Report, Employee safety and health		

GRI 404: Training and education

404-1	Training and Education	Average hours of training per year per employee	Wells Fargo ESG Report, Employee training and development
404-2	Training and Education	Programs for upgrading employee skills and transition assistance programs	Wells Fargo ESG Report, Employee training and development
404-3	Training and Education	Percentage of employees receiving regular performance and career development reviews	Wells Fargo ESG Report, Employee training and development

Disclosure number		Disclosure name	Disclosure location	
GRI 41	GRI 417: Marketing and labeling			
417-1	Marketing and Labeling	Requirements for product and service information and labeling	Wells Fargo 2021 Annual Report (PDF), Note 15, Legal actions, pages 153-155	
417-2	Marketing and Labeling	Incidents of noncompliance concerning product and service information and labeling	Wells Fargo 2021 Annual Report (PDF), Note 15, Legal actions, pages 153-155	
417-3	Marketing and Labeling	Incidents of noncompliance concerning marketing communications	<u>Wells Fargo 2021 Annual Report (PDF)</u> , Note 15, Legal actions, pages 153-155	

Task Force on Climate-related Financial Disclosures Index

Disclosure		Report Section or Other Documentation
Governance	 a) Describe the Board's oversight of climate-related risks and opportunities. b) Describe management's role in assessing and managing climate-related risks and opportunities. 	Wells Fargo 2021 Annual Report (PDF), page 31 Corporate Responsibility Committee Charter (PDF) Environmental and Social Impact Management Framework (PDF)
Strategy	 a) Describe the climate-related risks and opportunities the organization has identified over the short, medium and long term. b) Describe the impact of climate- related risks and opportunities on the organization's businesses, strategy, and financial planning. c) Describe the resilience of the organization's strategy, taking into consideration different climate-related scenarios, including a 2°C or lower scenario. 	2022 CDP Report (PDF), Risks and Opportunities section (C2.1, C2.1a, C2.2a) 2022 CDP Report (PDF), Risks and Opportunities section (C2.1, C2.1a, C2.2a) Wells Fargo ESG Report, <u>Wells Fargo's key ESG</u> themes & focus areas
Risk Management	a) Describe the organization's processes for identifying and assessing climate- related risks.	2022 CDP Report (PDF), Risks and Opportunities section (C2.1, C2.1a, C2.2a) Environmental and Social Impact Management Framework (PDF)
	b) Describe the organization's processes for managing climate-related risks.	2022 CDP Report (PDF), Risks and Opportunities section (C2.1, C2.1a, C2.2a) Environmental and Social Impact Management Framework (PDF)
	c) Describe how processes for identifying, assessing, and managing climate- related risks are integrated into the organization's overall risk management.	2022 CDP Report (PDF), Risks and Opportunities section (C2.1, C2.1a, C2.2a) Environmental and Social Impact Management Framework (PDF)
Metrics and Targets	a) Disclose the metrics used by the organization to assess climate-related risks and opportunities in line with its strategy and risk management process.	Wells Fargo ESG Report, <u>Operational sustainability</u> Environmental Data Assurance (PDF) 2022 CDP Report (PDF)

Disclosure		Report Section or Other Documentation
	b) Disclose Scope 1, Scope 2 and, if appropriate, Scope 3 greenhouse gas emissions, and the related risks.	Wells Fargo ESG Report, <u>Operational sustainability</u> Environmental Data Assurance (PDF) 2022 CDP Report (PDF), Sections C6-C10
	c) Describe the targets used by the organization to manage climate-related risks and opportunities and performance against targets.	<u>Wells Fargo CO2eMission Methodology (PDF),</u> page 6 <u>Wells Fargo CO2eMission Methodology (PDF),</u> page 25

Disclaimer and Forward-Looking Statements

This document contains forward-looking statements about Wells Fargo's future financial performance and business. Because forwardlooking statements are based on our current expectations and assumptions regarding the future, they are subject to inherent risks and uncertainties. Do not unduly rely on forward-looking statements as actual results could differ materially from expectations. Forward-looking statements speak only as of the date made, and we do not undertake to update them to reflect changes or events that occur after that date.

For more information about factors that could cause actual results to differ materially from expectations, refer to our reports filed with the Securities and Exchange Commission, including the "Forward-Looking Statements" discussion in Wells Fargo's most recent Quarterly Report on Form 10-Q as well as to Wells Fargo's other reports filed with the Securities and Exchange Commission, including the discussion under "Risk Factors" in our Annual Report on Form 10-K for the year ended Dec. 31, 2021, available on its website at www.sec.gov. While this document describes events, including potential future events that may be generally significant in the context of our ESG priorities and related activities, any such significance does not necessarily equate to the level of materiality of disclosures required under U.S. federal securities laws.

This document should not be used as a basis for trading in the securities of the Company or for any other investment decision and should not be construed as consisting of investment advice. The Company is not providing any financial, economic, legal, accounting, or tax advice or recommendations. This document reflects certain positions and approaches to ESG as of the date of this document that are subject to change at any time in the Company's sole discretion without notice, and we do not undertake to update this document to reflect any such changes. Any references to "sustainable investing," "sustainable financing," "ESG," or similar terms in this document are intended as references to the internally defined criteria of the Company, as applicable, and not to any jurisdiction-specific regulatory definition that may exist.

Information contained herein is sourced from a variety of internal and external sources and may be based on emerging or evolving practices. In addition, disclosures related to environmental sustainability, including disclosures related to the Company's resource consumption and greenhouse gas emissions, as well as certain internal estimates and assumptions, are based in part on third-party

Social

data. Uncertainties, inaccuracies or omissions in any of these inputs potentially have compounding effects on the accuracy and completeness of resulting emissions and resource consumption figures. The suitability of the design and effectiveness of the third-party systems and associated controls over the accuracy and completeness of the data has not been independently assessed. Accordingly, with respect to data that is not also included in the Company's Statement of Greenhouse Gas Emissions, the Company makes no representations or warranties as to the quality, completeness, accuracy, or fitness for a particular purpose and shall not be liable for any use by any party of, for any decision made or action taken by any party in reliance upon, or for any inaccuracies or errors in, or omissions from, such data. GHG-Protocols require restatement if better information yields materially different base year emissions. Since methodologies and approaches continue to evolve, information we are currently disclosing could later potentially yield materially different emissions and may result in restatement. Other than as stated

herein, the Company does not undertake any duty to restate or correct data should such information later prove to be incorrect.

This document provides general information regarding a number of the Company's policies, procedures, and positions relating to ESG issues. Although this document aims to present the general position of the Company, the policies, procedures, and positions discussed herein may be subject to approved exceptions.

All third-party trademarks or brand names are the property of their respective owners. The use of any third-party trademarks or brand names is for informational purposes only and does not imply an endorsement by the Company or that such trademark owner has authorized Wells Fargo to promote its products or services. The Company disclaims any representations or warranties regarding the non-infringement of any information contained herein.

References and resources

Corporate

Annual Report and Proxy Statement https://www.wellsfargo.com/about/investor-relations/ annual-reports/

Board Committees and Charters https://www.wellsfargo.com/about/corporate/governance/

By-Laws of Wells Fargo & Company (PDF) https://www08.wellsfargomedia.com/assets/pdf/about/ corporate/governance-by-laws.pdf

Code of Ethics and Business Conduct (PDF) https://www08.wellsfargomedia.com/assets/pdf/about/ corporate/code-of-ethics.pdf

Corporate Governance Guidelines (PDF) https://www08.wellsfargomedia.com/assets/pdf/about/ corporate/governance-guidelines.pdf

Government Relations and Public Policy https://www.wellsfargo.com/about/corporateresponsibility/government-relations/

History of Wells Fargo https://www.wellsfargo.com/about/corporate/history/

Leadership and Governance https://www.wellsfargo.com/about/corporate/governance/

Online Newsroom https://newsroom.wf.com/ Wells Fargo Stories https://stories.wf.com/

Wells Fargo Quarterly Earnings https://www.wellsfargo.com/about/investor-relations/ quarterly-earnings/

Corporate responsibility

CDP: Wells Fargo & Company — Climate Change (PDF) https://www08.wellsfargomedia.com/assets/pdf/about/ corporate-responsibility/climate-change-informationrequest.pdf

Community Giving

https://www.wellsfargo.com/about/corporateresponsibility/community-giving/

Community Reinvestment Act Performance Evaluation (PDF) https://www08.wellsfargomedia.com/assets/pdf/about/ community-reinvestment/performance-evaluation.pdf

CO2eMission: Net-Zero Alignment Methodology https://sites.wf.com/co2emission/

Corporate Responsibility Goals and Reporting https://www.wellsfargo.com/about/corporateresponsibility/goals-and-reporting/

Diversity, Equity, and Inclusion Report (PDF) https://www08.wellsfargomedia.com/assets/pdf/about/ corporate/diversity-equity-inclusion-report.pdf

Environmental Data Assurance (PDF)

https://www.wellsfargo.com/assets/pdf/about/corporateresponsibility/environmental-data-assurance.pdf

Environmental and Social Impact Management Framework (PDF)

https://www08.wellsfargomedia.com/assets/pdf/about/ corporate-responsibility/environmental-social-impactmanagement.pdf

Human Rights Statement (PDF)

https://www08.wellsfargomedia.com/assets/pdf/about/ corporate-responsibility/human-rights-statement.pdf

Inclusive Communities and Climate Bond Report (PDF) https://www.wellsfargo.com/assets/pdf/about/corporateresponsibility/inclusive-communities-climate-bondreport.pdf

Indigenous Peoples Statement (PDF)

https://www08.wellsfargomedia.com/assets/pdf/about/ corporate-responsibility/indigenous-peoples-statement. pdf

Innovation Incubator (IN²)

https://in2ecosystem.com/

Priority Recommendations of the Wells Fargo Human Rights Impact Assessment and Actions in Response (PDF) https://www.wellsfargo.com/assets/pdf/about/corporateresponsibility/human-rights-impact-assessment.pdf

Sustainable Finance Reporting Methodology (PDF)

https://www08.wellsfargomedia.com/assets/pdf/ about/corporate-responsibility/sustainable-financemethodology.pdf

Task Force for Climate-Related Financial Disclosures (TCFD) Report (PDF)

https://www.wellsfargo.com/assets/pdf/about/corporateresponsibility/climate-disclosure.pdf

UK Modern Slavery Act Statement (PDF)

https://www08.wellsfargomedia.com/assets/pdf/ corporate/modern-slavery-statement.pdf

Wells Fargo Stories: Supporting Sustainability https://stories.wf.com/series/supporting-sustainability/

Wells Fargo Stories: Environment https://stories.wf.com/category/environment/

Wells Fargo Volunteer and Corporate Community Impact Programs https://welcome.wf.com/impact/

COVID-19 response

Resources and support for COVID-19

https://www.wellsfargo.com/jump/enterprise/ coronavirus-response

Wells Fargo Stories: Wells Fargo responds to COVID-19

https://stories.wf.com/series/wells-fargo-respondscovid-19/

Employees

Careers at Wells Fargo https://www.wellsfargo.com/about/careers

Careers for Military Veterans https://www.wellsfargo.com/about/careers/veterans/

Diversity and Accessibility https://www.wellsfargo.com/about/diversity/

Wells Fargo Benefits https://www.wellsfargo.com/about/careers/benefits/

Wells Fargo Veterans Scholarship https://learnmore.scholarsapply.org/wellsfargoveterans/

Privacy and security

Privacy, Cookies, Security, and Legal https://www.wellsfargo.com/privacy-security/privacy/

Privacy Center https://privacycenter.wellsfargo.com/pcc/portal/enter

Security Center https://www.wellsfargo.com/privacy-security/fraud

Important information about the Privacy Center (PDF) https://www08.wellsfargomedia.com/assets/pdf/ personal/privacy-security/privacy-center-importantinformation.pdf

Products and services

Card controls https://www.wellsfargo.com/online-banking/manageaccounts/card-controls/

CollegeSTEPS® https://collegesteps.wf.com/

Diverse Community Capital program https://www.wellsfargo.com/com/financing/real-estate/ community-lending-investment/cdfi/

Financial health https://www.wellsfargo.com/financial-health

Hands on Banking® https://handsonbanking.org/

Hands on Banking[®] for service members <u>https://handsonbanking.org/military/</u>

LGBTQ Resource Center https://www.wellsfargo.com/lgbtq/

Military Resource Center https://www.wellsfargo.com/military/

Mortgage Learning Center https://www.wellsfargo.com/mortgage/learning/

NeighborhoodLIFT® https://www.wellsfargo.com/mortgage/lift/

Small Business Resources https://www.wellsfargo.com/biz

Smarter Credit[™] Center https://www.wellsfargo.com/goals-credit/smarter-credit

Suppliers

Supplier Code of Conduct (PDF) https://www08.wellsfargomedia.com/assets/pdf/about/ corporate/supplier-code-of-conduct.pdf

Supplier Diversity https://www.wellsfargo.com/about/diversity/supplierdiversity/

The Private Bank – Social Impact Investing https://www.wellsfargo.com/the-private-bank/solutions/ social-impact-investing/

Wells Fargo Assistsm https://www.wellsfargo.com/financial-assistance/

Wells Fargo Investment Institute https://www.wellsfargo.com/investment-institute

Wells Fargo's Lending and Servicing Principles for U.S. Residential Real Estate Products https://www.wellsfargo.com/mortgage/principles/

Wells Fargo's Responsible Lending Principles for Consumer Credit https://www.wellsfargo.com/help/consumer-creditlending-principles/

